

For Sinusitis and URI

Agrees:
You Should
Be Able To
Prescribe Any
Antibiotic
You Want.

Deconamine® SR has no known contraindications with any antibiotic...

Surprisingly, this is not true of all antihistamine/decongestants.

Deconamine SR

(chlorpheniramine maleate, 8 mg/d-pseudoephedrine HCl, 120 mg)

SUSTAINED-RELEASE **capsules** Rx Only

Clears Nasal Congestion • Promotes Sinus Drainage

Deconamine® SR offers onset of action within 1 hour. Surprisingly, even some of the newer antihistamine/decongestants do not deliver this rapid onset of action.

Balanced antihistamine/decongestant therapy for effective, long-acting relief of sinusitis symptoms.

- Mild CNS effect
- Low sedation¹
- Lowest reported cardiotoxicity profile²

Chlorpheniramine has been rated as having a low drowsiness factor. However, all cold/flu/allergy medications may cause drowsiness in certain individuals. So, it is advisable to avoid driving a motor vehicle, operating machinery, or drinking alcoholic beverages while taking this or any similar product.

Your Prescription Makes A World Of Difference

Please see accompanying brief summary of Product Information.

©1995 BRADLEY PHARMACEUTICALS, INC.



KENWOOD LABORATORIES

a division of BRADLEY PHARMACEUTICALS, INC. 383 Route 46 West • Fairfield, NJ 07004-2402 (201) 882-1505 • FAX: (201) 575-5366

References:

1. May R.J. Allergic rhinits. Pharmacotherapy:
A Pathophysiologic Approach. 1989:945-947.

2. White WB. Drugs for cough and cold symptoms in hypertensive patients. AFP 1985:183-187.

Brief Summary of Product Information

DECONAMINE® (brand of chlorpheniramine maleate and d-pseudoephedrine HCI) SR CAPSULES, TABLETS, SYRUP Consult package insert for full Prescribing Information.

SR CAPSULES Each sustained-release blue and yellow capsule contains. chlorpheniramine maleate. d-pseudoephedrine hydrochloride.
The capsules are designed to provide prolonged release of medication TABLETS Each scored, white tablet contains:

chlorpheniramine maleate.
d pseudoephedrine hydrochloride. SYRUP — No alcohol, no dye.
Each 5 mL (teaspoonful) clear, coloriess to slightly yellow liquid contains:

chlorpheniramine maleate
d-pseudoephedrine hydrochloride a grape-flavored, aromatic vehicle.

IMDICATIONS: DECONAMINE is indicated for the temporary relief of symptoms such as hinorrhea, snee. ing and nasal congestion due to upper respiratory infections (the common cold), sinusitis or allergic rhinitis; also to help clear nasal passages and shrink swollen membranes, decongest sinus ssages, promote sinus drainage and/or relieve sinus pressure openings and passages, promote sinus draiting earnor or relever sinus pressure. CONTRAINDICATIONS: Patients with severe hyperfension, severe coronary artery disease and patients on MAO inhibitor therapy. DECONAMINE medications are also contraindicated in patients sensitive to antihistamines or sympathomimelic agents.

WARNINGS: Chlorpheniramine maleate should be used with extreme caution in patients with narrow angle glaucoma; stenosing peptic ulcer; pyloroduodenal obstruction; symptomatic prostatic hypertrophy, or bladder neck obstruction. Due to its mild atropine-like action, chlorpheniramine maleate should be used cautiously in patients with bronchial asthma, emphysem, or chronic pulmonary disease. May cause excitability especially

Sympathomimetic amines should be used with caution in patients with hypertension, ischemic heart disease, diabetes mellitus, increased intraocular pressure, hyperthyroidism and prostatic hypertrophy. Sympathomimetics may produce central nervous system stimulation with convulsions or cardiovascular collapse with accompanying hypotension.

isness, dizziness or sleeplessness may occur at higher doses

Nervousness, dizziness or sleeplessness may occur at higher doses. PRECAUTONS: Information for patients: Antihistamines may impair mental and physical abilities required for the performance of potentially hazardous tasks, such as driving a vehicle or operating machinery. Patients should also be warned about possible additive effects with alcohol and other central nervous system depressants (hypnotics, sedatives, tranquilizers). Prug interactions: Pseudoephedrine containing drugs should not be given to patientstreated with monoamine oxidase (MAO) inhibitors because of the possibility of precipitating a thypertensive crisis. MAO inhibitors also prolong, and intensity the anticholinergic effects of antihistamines. Sympatho-mimetics may reduce the antihypertensive effect of methyldopa, resergine, veraturum alkaloids and mecamylamine. reserpine, veratrum alkaloids and mecamylamine.

Alcohol and other sedative drugs will potentiate the sedative effects of

Care should be taken in administering DECONAMINE medications concomitantly with other sympathomimetic amines, since their combined effects on the cardiovascular system may be harmful to the patient.

effects on the cardiovascular system may be narmful to the patient Pregnancy: Fregnancy Calegory C: Animal reproduction studies have not been conducted with DECONAMINE! medications. It is also not known whether DECONAMINE! medications can cause fetal harm when administered to a pregnant woman or can affect reproduction capacity. DECONAMINE! medications should be given to a pregnant woman only if clearly needed.

Nursing Mothers: Due to the possible passage of pseudoephedrine and chlorpheniramine into breast milk, and because of the higher than usual risk for infants from sympathomimetic amines and antihistamines, the benefit to the mother vs. the potential risk should be considered and a decision should be made whether to discontinue nursing or to discontinue the drug

Pediatric Use: DECONAMINE® Capsules or Tablets should not be given to

children under 12 years of age.

ADVERSE REACTIONS: Chloropheniramine maleate: Slight to moderate drowsiness may occur and is the most frequent side effect. Other possible side effects of antihistamines in general include: General unicaria, drug rash, anaphylactic shock, photosensitivity, excessive perspiration, chills, dryness of mouth, nose and throat; Cardiovascular: hypotension, breadache, palpitation, tachycardia, extrasystoles; Hematological: hemolytic anemia, thrombocytopenia, agranulocytosis; CNS: sedation, dizziness, disturbed coordination, latings confusion, restlessness evitation, personages tremer.

agranulocytosis; CMS: sedation, digziness, disturbed coordination, latigue, confusion, restlessness, excitation, nervousness, tremor, irritability, insomnia, euphoria, paresthesis, blurred vision, diplopia, vertigo, tinnitus, hysteria, neuritis, convulsion; Gastrointestinal: epigastric distress, anorexia, nausea, vomiting, diarrhea, constipation, Genitourinary: urinary frequency, difficult urination, urinary refention, early menses, Respiratory: thickening of bronchial secretions, tightness of chest, wheezing and nasal stuffiness.

Pseudoephedrine hydrochloride: Pseudoephedrine may cause mild central nervous systems timulation, especiality in those patients who are hypersensitive to sympathomimetic drugs. Nervousness, excitability, restlessness, dizziness, weakness and insomnia may also occur. Headache and drowsiness have also been reported. Large doses may cause lightheadedness, nausea and or vomiting. Sympathomimetic drugs have also been passociated with certain untoward reactions including lear, anviety, tenseness, restlessness, tremor, weakness, pallor, respiratory difficulty, dysuria, insomnia, hallucination, convulsion. CNS depression, arrhythmias and cardiovascular collapse with hypotension.

OVERDOSAGE: Acute overdosage may produce clinical signs of CNS stimulation and variable cardiovascular effects. Pressor amines should be used with great caution in the presence of pseudoephedrine. Patients with ulation should be treated conservatively

DOSAGE AND ADMINISTRATION:

DOSAGE AND ADMINISTRATION:
SR Capsules: Adults and children over 12 years, 1 capsule every 12 hours.
Children under 12 years, DECONAMINE® Syrup is recommended.
Tablets: Adults and children over 12 years, 1 tablet three or four times daily, Children under 12 years, DECONAMINE® Syrup is recommended.
Syrup: Children 2 to 6 years, 1/2 teaspoorful (2.5 mL) three or four times daily, not 1 to exceed 2 teaspoonfuls in 24 hours. Children 6 to 12 years, 1/2 to 1 teaspoonful (2.5 mL) miles daily, not 1 to exceed 4 teaspoonfuls in 24 hours. Adults and children over 12 years, 1 to 2 teaspoonfuls (5 to 10 mL) three or four times daily, Children under 2 years, as directed by physician.
Cauthon: Federal law prohibits dispension without prescripting. Caution: Federal law prohibits dispensing without prescription

Rev. 9/94

@1995 Bradley Pharmaceuticals, Inc.


KENWOOD LABORATORIES a division of BRADLEY PHARMACEUTICALS, INC.

Announcing

The American Medical Association

Morris Fishbein Fellowship

July 1, 1996, through June 30, 1997



Applications are now being taken for the Morris Fishbein Fellowship in Medical Editing sponsored by the American Medical Association. Physicians interested in making a substantial commitment to medical editing are invited to apply for this full-time 1-year fellowship program.

Work With JAMA The successful candidate will work with the editorial and production staff of The Journal of the American Medical Association in all facets of editing and publishing a major weekly journal. At the completion of the program, it is expected that the candidate will be proficient in manuscript review and selection, issue makeup, copy editing and styling, art and layout of articles, issue planning and managing, in addition to the many other elements of journal publication. He/she will also be conversant with marketing and advertising procedures.

Publishing The candidate must have proven writing ability at the time of application, since he/she will be required during the course of the year to prepare articles for publication. Although the fellow will work under the supervision of a physician-editor, ability to work independently is a must.

Stipend A stipend of \$40,000 will be provided to the successful candidate to cover the 1-year period.

Application Forms For an application blank, please write to Richard M. Glass, MD, Deputy Editor, The Journal of the American Medical Association, 515 N State St, Chicago, IL 60610.

Deadline for Applying Completed applications should be forwarded as soon as possible and must be received no later than December 15, 1995.

American Medical Association

Physicians dedicated to the health of America



Treasure.







Introducing the complete text and graphics of JAMA & Archives Journals on CD-ROM. Mine the wealth of medical information from 10 of the world's most respected journals by tapping a few buttons on your computer.

This practice-enhancing tool provides powerful search capabilities (keyword, subject, article type, etc.) in an easily browsable format that journal readers will find appealing and familiar.

Research that used to take hours now takes minutes. You'll be more apt to seek information when it's this easy to locate, print and save. Anyone in your practice can do it.

See how simple CD-ROM can be with this special offer, featuring:

- Complete 1994 content
- Reference Links click on cited reference for pop-up citation
- Full MEDLINE®Record Links and 5-Year Abstracts
- 5-Year Journal Index
- Print/Save print full text and graphics, save full text into ASCII file
- Quick Outline Viewing locate article sections



Introductory Sound Offer Only

\$995

Yes, send me the 1994 JAMA & Archives Journals on CD-ROM.

(Offered to individuals only; call for institutional rates)
Phone orders: 8AM-8PM CST, Mon-Fri (10AM-6PM Sat.):

1-800-AMA-2350

Mail coupon to: AMA Subscription Dept.-CD, P.O.10946, Chicago, IL 60610-0946.

Or, fax to 312-464-5831

Minimum Windows System Requirements: 386-SX, 540 KB hard disk space, 4 MB RAM, VGA monitor.

Macintosh format in development. OVID Software from OVID Technologies, Inc.

Coming Soon (more details with your order): 1995 Full-Year Collection,

1996 Cumulative Quarterly Subscription.

Please complete and return with your order:

Name	
□ MD/DO	☐ Other (please specify)
Address	
City	State .
Country	
Zip/Postal Code	
Phone Number	ليبيبيبين
☐ Check made page	yable to AMA UVISA UMC UAmEx UOptima
Card #	
Exp. Date	Signature

Exp. Date Signature

Payment must accompany order. Nonrefundable. Residents in AZ, CA, CT, DC, IL, IA, MN, NJ, NY, NC, WI, add required sales tax. In Canada, add GST, Outside the U.S. & Canada, add St0.

P5FAA



BRIEF SUMMARY

INDICATIONS AND USAGE
Ambien (zolpidem tartrate) is indicated for the short-term treatment
of insomnia. Hypnotics should generally be limited to 7 to 10 days
of use, and reevaluation of the patient is recommended if they are
to be taken for more than 2 to 3 weeks.
Ambien should not be prescribed in quantities exceeding a 1-month

supply (see Warnings).

CONTRAINDICATIONS

WARNINGS

None known.

WARNINGS

Since sleep disturbances may be the presenting manifestation of a physical and/or psychiatric disorder, symptomatic treatment of insomina should be initiated only after a careful evaluation of the patient. The failure of insomina to remit after 7 to 10 days of treatment may indicate the presence of a primary psychiatric and/or medical illness which should be evaluated. Worsening of insomina or the emergence of new thinking or behavior abnormalities may be the consequence of an unrecognized psychiatric or physical disorder. Such findings have emerged during the course of treatment with sedative/hypnotic drugs, including Ambien. Because some of the important adverse effects of Ambien appear to be dose related (see Precautions and Dosage and Administration), it is important to use the smallest possible effective dose, especially in the elderly.

A varety of abnormal thinking and behavior changes have been reported to occur in association with the use of sedative/hypnotics. Some of these changes may be characterized by decreased inhibition (eg., aggressiveness and extroversion that seemed out of character), capitation, fullicinations, and depersonalization. Amnesia and other neuropsychiatric symptoms may occur unpredictably. In primarily depressed patients, worsening of depression, including suicidal thinking, has been reported in association with the use of sedative/hypnotics and patients, worsening of depression, including suicidal thinking, has been reported in association with the use of sedative/hypnotics.

It can rearry be determined with certainty whether a particular instance of the abnormal behaviors listed above are drug induced, apportance use of the population of the abnormal behaviors is tend an underlying excellent of the abnormal behaviors is tend an underlying excellent of the abnormal behaviors is the day and appears of the abnormal behavior of the abno

ing, has been reported in association with the use of sedative/hypnotics.

It can rarely be determined with certainty whether a particular instance of the abnormal behaviors listed above are drug induced, spontaneous in origin, or a result of an underlying psychiatric or physical disorder. Nonetheless, the emergence of any new behavioral sign or symptom of concern requires careful and immediate evaluation. Following the rapid dose decrease or abrupt discontinuation of sedative/hypnotics, there have been reports of signs and symptoms similar to those associated with withdrawal from other CNS-depressant drugs (see Drug Abuse and Dependence).

Ambien, like other sedative/hypnotic drugs, has CNS-depressant effects. Due to the rapid onset of action. Ambien should only be ingested immediately prior to going to bed. Patients should be cautioned against engeging in hezardous occupations requiring complete mental eletrness or motor coordination such as operating machinery or driving a motor vehicle after ingesting the drug, including potential impairment of the performance of such activities that may occur the day following ingestion of Ambien. Ambien showed additive effects with other CNS-depressant drugs. Dosage adjustments may be necessary when Ambien is administered with such agents because of the potentially additive effects.

General PRECAUTIONS

PRECAUTIONS

General PRECAUTIONS

Use in the elderly and/or debilitated patients: Impaired motor and/or cognitive performance after repeated exposure or unusual sensitivity to sedative/hypnotic drugs is a concern in the treatment of elderly and/or debilitated patients. Therefore, the recommended Ambien dosage is 5 mg in such patients (see Dosage and Administration) to decrease the possibility of side effects. These patients should be closely monitored.

Use in patients with concomitant illness: Clinical experience with Ambien in patients with concomitant systemic illness is limited. Caution is advisable in using Ambien in patients with diseases or conditions that could affect metabolism or hemodynamic responses. Although preliminary studies did not reveal respiratory depressant de conditions that could affect metabolism or hemodynamic responses. Although preliminary studies did not reveal respiratory depressant de conditions that could affect metabolism or hemodynamic responses. Although preliminary studies did not orditents, recurrently and the conditions of the conditions of the presented of the presented of the conditions of the presented of the patients of the conditions of the presented of the presente

monitored. Use in depression: As with other sedative/hypnotic drugs, Ambien should be administered with caution to patients exhibiting signs or symptoms of depression. Suicidal tendencies may be present in such patients and protective measures may be required. Intentional overdosage is more common in this group of patients; therefore, the least amount of drug that is feasible should be prescribed for the patient at any one time.

Information for patients: Patient information is printed in the complete prescribing information and is available in pads for distribution to patients.

Information for patients: Patient information is printed in the complete prescribing information and is available in pads for distribution to patients.

Laboratory tests: There are no specific laboratory tests recommended. Drug interactions

CNS-active drugs: Ambien was evaluated in healthy volunteers in single-dose interaction studies for several CNS drugs. A study involving haloperidol and zolpidem revealed no effect of haloperidol on the pharmacokinetics or pharmacodynamics of zolpidem. Imipramine in combination with zolpidem produced no pharmacokinetic interaction other than a 20% decrease in peak levels of imipramine, but there was an additive effect of decreased eletress. Similarly, chlor-promazine in combination with zolpidem produced no pharmacokinetic interaction, but there was an additive effect of decreased eletress. Similarly, chlor-promazine in combination with zolpidem produced no pharmacokinetic interaction, but there was an additive effect of decreased eletress. Similarly, chloridation in combination with zolpidem produced no pharmacokinetic interaction, but there was an additive effect of periodical eletress and psychomotor performance. The lack of a drug interaction following single-dose administration does not predict a lack following chronic administration.

An additive effect on psychomotor performance between alcohol as since the systematic evaluations of Ambien in combination with other CNS-active drugs have been imitted, careful consideration should be given to the pharmacology of any CNS-active drugs to be used with zopidem. Any drug with CNS-depressant effects could potentially enhance the CNS-depressant effects of zolpidem.

Other drugs: A study involving cimetiones of zolpidem. Zolpidem and rantidine/ zolpidem combinations revealed no effect of either drug on the pharmacokinentics or pharmacokynamics of zolpidem and rantidine/ zolpidem combinations revealed no effect of either drug on the pharmacokinentics or pharmacokynamics of zolpidem and rantidine/ zolpidem solpidem solpidem phar

kg/day dose. Incidence rates of lipoma and liposarcoma for solpidem were comparable to those seen in historical controls and the tumor fredings me hought to be a spontaneous occurrence. Aftergenesis: Zolpidem did not have mutagenic activity in several tests including the Ames rests, genotoxicity in mouse lymphoma cells in vitro, chromosomal aberrations in cultured human hymphocytes, unscheduled DNA synthesis in rat hepatorety in vitro, and the micronucleus test in mice. Impairment of fertility: In a rat reproduction study, the high dose (100 mg base/kg) of zolpidem resulted in irregular estrus cycles and prolonged precotal intervals, but there was no effect on male or female fertility after daily oral doses of 4 to 100 mg base/kg or 5 to 130 times the recommended human dose in mg/m². No effects on any other fertility parameters were noted.

on any other fertility parameters were noted.

Pregnancy
Category B. Studies to assess the effects of zolpidem on human reproduction and development have not been conducted.

Teratology studies were conducted in rats and rabbits.

In rats, adverse maternal and fetal effects occurred at 20 and 100 mg base/kg and included dose-related maternal lathargy and ataxia and a dose-related trend to incomplete ossification of fetal skull honce.

and a dose-related trend to incomplete ossification or tettal skull bones. In rabbits, dose-related maternal sedation and decreased weight gain occurred at all doses tested. At the high dose, 16 mg base/kg, there was an increase in postimplantation fetal loss and underossification of sternebrae in viable fetuses. This drug should be used during pregnancy only if clearly needed. Nonteratogenic effects: Studies to assess the effects on children whose mothers took zolpidem during pregnancy have not been conducted. However, children born of mothers taking sedative/hyphotic drugs may be at some risk for withdrawal symptoms from the furg during the postnatal period. In addition, neonatal flaccidity has been reported in infants born of mothers who received sedative/hyphotic drugs during pregnancy.

delivery.

Nursing mothers: Studies in lactating mothers indicate that between 0.004 and 0.019% of the total administered dose is excreted into milk, but the effect of zolpidem on the infant is unknown.

The use of Ambien in nursing mothers is not recommended.

Safety and effectiveness in children below the age of 18 have not been established.

ADVERSE REACTIONS

Associated with discontinuation of treatment: Approximately 4% of 1,701 patients who received zolpidem at all doses (1.25 to 90 mg) in U.S. premarketing clinical trials discontinued treatment because of an adverse clinical event. Events most commonly associated with discontinuation from U.S. trials were daytime drowsiness (0.5%), dizziness (0.4%), headache (0.5%), nauses (0.6%), and vomiting (0.5%).

(0.5%).
Approximately 6% of 1.320 patients who received zolpidem at all doses (5 to 50 mg) in similar foreign trials discontinued treatment because of an adverse event. Events most commonly associated with discontinuation from these trials were daytime drowsiness (1.6%), amesia (0.6%), dizziness (0.6%), headache (0.6%), and neusea (0.6%).

nce in controlled clinical trials

Incidence in controlled clinical trials Most commonly observed adverse events in controlled trials: During short-term treatment (up to 10 nights) with Ambien at doses up to 10 mg, the most commonly observed adverse events associated with the use of zolpidem and seen at statistically significant differences from placebo-treated patients were drowsiness (reported by 2% of zolpidem patients), dizariess (1%), and diarrhea (1%). During longer-term treatment (28 to 35 nights) with zolpidem at doses up to 10 mg, the most commonly observed adverse events associated with the use of zolpidem and seen at statistically significant differences from placebo-treated patients were dizziness (5%) and drugged feelings (3%).

Incidence of Treatment-Emergent Adverse Experiences in Short-term Placebo-Controlled Clinical Trials (Percentage of patients reporting)

Body System/ Adverse Event*	Zolpidem (≤ 10 mg) (N=685)	Placebo (N=473)
Central and Peripheral Nervous System		
Headache	7	6
Drowsiness	2	_
Dizziness	1	_
Gastrointestinal System		
Nausea	2	3
Diarrhea	1	-
Musculoskeletal System		
Myalgia	1	2

*Events reported by at least 1% of Ambien patients are included.

Incidence of Treatment-Emergent Adverse Experiences in Long-term Placebo-Controlled Clinical Trials (Percentage of patients reporting)

Zolpidem

Body System/ Adverse Event*	(≤ 10 mg) (N=152)	Placebo (N=161
Autonomic Nervous System	3	1
Dry mouth	3	•
Body as a Whole		1
Allergy Back pain	7	2
Influenza-like symptoms	ິ່ງ	2
Chest pain	4 3 2 1	~
Fatigue	i	2
Cardiovascular System	•	-
Palpitation	2	
	2	_
Central and Peripheral Nervous System Headache	19	22
Drowsiness	13	- 22
Dizziness	Ĕ	1
Lethargy	8 5 3 2 2 1	22 5 1
Drugged feeling	ă	
Lightheadedness	ž	1
Depression	5	i
Abnormal dreams	1	i i
Amnesia	i	_
Anxiety	1	1
Nervousness	1	1 3
Sleep disorder	i	_
Gastrointestinal System		
Nausea	6	6
Dyspepsia	6 5 3 2 2 1	6 6 2 2 1 1
Diarrhea	ã	Ž
Abdominal pain	2	2
Constipation	2	1
Anorexia	1	1
Vomiting	1	1
Immunologic System		
Infection	1	1
Musculoskeletal System		
Myalgia	7	7
Arthralgia	4	4

cidence of Treatment-Emergent Adverse Experiences Long-term Placebo-Controlled Clinical Trials (Cont'd) (Percentage of patients reporting)

Body System/ Adverse Event*	Zolpidem (≤10 mg) (N=152)	Placebo (N=161)
Respiratory System Upper respiratory infection		_
Upper respiratory infection	5	6
Sinusitis	4	2
Pharyngitis	3	
Rhinitis	1	3
Skin and Appendages		
Rash	2	1
Urogenital System		
Urinary tract infection	2	2

Events reported by at least 1% of patients treated with Ambien.

There is evidence from dose comparison trials suggesting a dose relationship for many of the adverse events associated with zolpidem use, particularly for certain CNS and gastrointestinal adverse events. Adverse events are further classified and enumerated in order of decreasing frequency using the following definitions: frequent adverse events are defined as those occurring in greater than 1/100 subjects; infrequent adverse events are those occurring in 1/100 to 1/1,000 patients; rare events are those occurring in less than 1/1,000 natients.

patients: rare events are those occurring in less than 71,000 patients.
Frequent: abdominal pain, amnesia, ataxia, confusion, depression, diarrhaa, diplopia, dizziness, dreaming abnormal, drowsiness, drugged feeling, dry mouth, dyspepsia, suphoria, fatigue, headache, insomnia, lethargy, lightheadedness, myelgia, nausea, upper respiratory infection, vertigo, vision abnormal, vomiting.
Infrequent: agitation, allergy, anorexia, anxiety, arthralgia, arthritis, asthenia, back pain, bronchitis, cerebrovascular disorder, chest pain, constipation, coughing, cystitis, decreased cognition, detached, difficulty concentrating, dysarthria, dysphagia, dyspnea, edema, emotional lability, eye irritation, falling, fever, flatulence, gastroenterfitis, hallucination, hiocup, hypergiycemia, hypertension, hypoassthesia, hallucination, hiocup, hypergiycemia, hypertension, hypoassthesia, simplyingiis, positionustiis, issep disorder, selepting (after daytime dosing), stupor, sweating increased, tachycardia, taste perversion, tinnius, tooth disorder, traum, tremor, urinary incontinence, urinary tract infection, vaginitis.

disorder, trauma, tremor, urinary incontinence, urinary tract infection, vaginitis.

Rare: abdominal body sensation, abscess, acne, acute renal failure, aggressive reaction, allergic reaction, allergy aggravated, anaphylactic shock, anemia, appetite increased, arrhythmia, arteritis, arthrosis, billiubinemia, breast fibroadenosis, breast neoplasm, breast psin female, bronchospasm, bullous eruption, BUN increased, circulatory failure, corneal ulceration, delusion, dementia, depersonalization, dematitis, dysphasia, dysuria, edema periorbital, enteritis, epistaxis, ceructation, esophagospasm, ESR increased, extrasystoles, eye pain, face edema, feeling strange, flushing, furunculosis, gastritis, glaucoma, gout, hemorrhoids, hepate function abnormal, herpes simplex, herpes zoster, hot flashes, hypercholesteremia, hyperhemoglobinemia, hyperipidemia, hypertension aggravated, hypotrension, hypotonia, hysteria, illusion, impotence, injection site inflammation, nitestinal obstruction, introxicated feeling, lacrimation abnormal, laryngitis, leg cramps, leukopenia, ibido decreased, lymphadenopathy, neuroscoytic anemia, manic reaction, micturition frequency, music, eventure, ottis externo, ottis media, pain, paric attack, paresis, personancia, polyura, pulmonary ombolism, purpuratory, personal polyura, pulmonary ombolism, purpuratento, sciatica, SGOT increased, somambulism, suicide attempt, syncope tendinist, tenesal hemorrhage, renal pain, restless legs, rigors, saliva altered, sciatica, SGOT increased, somambulism, suicide attempt, syncope tendinist, tenesal hemorrhage, renal pain, restelse legs, rigors, saliva altered, sciatica, SGOT increased, swening, Deputer, purpurate schedule, Weight decrease, yawning.

DRUG ABUSE AND DEPENDENCE

thirst, tolerance increased, tooth caries, urinary retention, urticaria, varicose venis, ventricular tachycardia, weight decrease, yawning. DRUG ABUSE AND DEPENDENCE

Controlled substance: Schedule IV.

Abuse and dependence: Studies of abuse potential in former drug abusers found that the effects of single doses of zolpidem tartrate 40 mg were similar. but not identical, to diazepam 20 mg, while zolpidem tartrate 10 mg was difficult to distinguish from placebo. Sedative/hypontics have produced withdrawal signs and symptoms following abrupt discontinuation. These reported symptoms range from mild dysphoria and insomnia to a withdrawal syndrome that may include abdominal and muscle cramps, vomiting, sweating, tremors, and convulsions. The U.S. clinical trial experience from colpidem does not reveal any clear evidence for withdrawal syndrome. Nevertheless, the following adverse events included in DSM-III-R criteria for uncomplicated sedative/hypontic withdrawal were reported at an incidence of ≤1% during U.S. clinical trials following placebosubstitution occurring within 48 hours following last zolpidem treatment: fatigue, nausea, flushing, lightheadedness, uncontrolled crying, emesis, stomach cramps, panic attack, nervousness, and abdominal discomfort.

Individuals with a history of addiction to, or abuse of, drugs or alcohol are at risk of habituation and dependence; they should be under careful surveillance when receiving any hypnotic.

OVERDOSAGE

Signs and symptoms: In European postmarketing reports of overdose with zolpidem alone, impairment of consciousness has ranged and respiratory compromise. Individuals have fully recovered from a zolpidem attrate overdoses up to 400 mg (40 times the maximum recommended dose). Overdose cases involving multiple CNS-depressant agents, including zolpidem, have resulted in more severe symptomatology, including fatal outcomes.

Recommended treatment: General symptomatic and supportive measures should be used along with immediate gastric lavage where appropriate. Intravenous fulids should be administered as needed. Flumzenil may be useful. Respiration, pulse, blood pressure, and other appropriate signs should be monitored and general supportive measures employed. Sedating drugs should be withheld following zolpidem overdosage. Zolpidem is not dialyzable.

The possibility of multiple drug ingestion should be considered.

Caution: Federal law prohibits dispensing without prescription

4/11/94

Manufactured and distributed by G.D. Searle & Co. Chicago, IL 60680 by agreement with Lorex Pharmaceuticals Skokie, IL

Address medical inquiries to: G.D. Searle & Co. Medical & Scientific Information Department



Box 5110 Chicago, IL 60680-5110



From a unique chemical class of non-benzodiazepine sleep agents

More sleep

Total sleep time is significantly increased compared with placebo. Patients fall asleep quickly; generally within 20 to 30 minutes.¹⁻³

Better sleep

Awakenings were reduced, compared to placebo.

Through the night

No evidence of increased wakefulness during the last third of the night. Normal sleep stages are generally preserved¹ (clinical significance unknown).

With no objective evidence of tolerance or rebound insomnia

In studies of up to 35 consecutive nights at recommended doses. 1,2

Favorable safety and tolerability profile

Adverse events with dosages of ≤ 10 mg that were statistically significant vs placebo

Short-term: ≤10 nights		Long-term: 28 to 35 night		
drowsiness	2%	dizziness	5%	
dizziness	1%	drugged		
diarrhea	1%	feelings	3%	



In the short-term treatment of insomnia

First in a unique chemical class of non-benzodiazepine sleep agents

FAMILY MEDICINE

The ARCHIVES OF FAMILY MEDICINE is a member of the consortium of AMA journals listed below. The ARCHIVES reaches more than 81 500 readers in family and general practice each month, in addition to paid subscribers. The complete text of all AMA journals is available online from Dialog Information Services and Information Access Company.

The Journal of the American Medical Association (JAMA)

Archives of Dermatology

Archives of Family Medicine

Archives of General Psychiatry

Archives of Internal Medicine

Archives of Neurology

Archives of Ophthalmology

Archives of Otolaryngology—Head & Neck Surgery

Archives of Pathology & Laboratory Medicine

Archives of Pediatrics & Adolescent Medicine

Archives of Surgery

The ARCHIVES OF FAMILY MEDICINE (ISSN 1063-3987) is published monthly by the American Medical Association, 515 N State St, Chicago, IL 60610, and is an official publication of the Association. Second-class postage rates paid at Chicago and at additional mailing office. GST registration number R126 225 556. Canada Post International Publications Mail (Canadian Distribution) Sales Agreement No. 319600. Printed in the USA.

SUBSCRIPTION RATES-The subscription rates for the ARCHIVES OF FAMILY MEDICINE are as follows: \$95 for 1 year, \$190 for 2 years in the United States and US possessions; in the Americas, 1 year, \$130, 2 years, \$260; the rest of the world, 1 year, £90, 2 years, £180. The institution rates are as follows: \$105 for 1 year, \$210 for 2 years in the United States and US possessions; in the Americas, 1 year, \$140, 2 years, \$280; the rest of the world, 1 year, £97, 2 years, £194. Rates for subscriptions for delivery to Japan are available through our exclusive agentscontact the publisher. Special rates for residents and medical students in the United States and US possessions are available. Address inquiries to Subscriber Services Center, American Medical Association, PO Box 10945, Chicago, IL 60610. Phone: (800) 262-2350. Fax: (312) 464-5831. For mailing addresses outside the United States and US possessions, see International Subscription Information.

CHANGE OF ADDRESS-POSTMASTER, send all address changes to ARCHIVES OF FAMILY MEDICINE, c/o Subscriber Services, American Medical Associa-

tion, 515 N State St, Chicago, IL 60610. Please notify us of address change at least 6 weeks in advance to ensure uninterrupted service. Include both old and new addresses, a recent mailing label, and new ZIP code. For mailing addresses outside the US and US possessions, see International Subscription Information.

SUBSCRIBER SERVICES—For information about subscribing to any of the AMA publications, change of address, missing issues, or purchasing back issues, please contact Subscriber Services Center, American Medical Association, PO Box 10945, Chicago, IL 60610, or call (312) 670-SUBS (670-7827) between 8:30 AM and 4:30 PM CST. Fax: (312) 464-5831. For mailing addresses outside the US and US possessions, see International Subscription Information.

INTERNATIONAL SUBSCRIPTION INFORMATION—Subscriptions outside the United States and US possessions are served according to geographic region. Please address correspondence to the following two offices based on delivery address: 1) For delivery in North America, Central America, and South America, contact Subscriber Services Center, AMA, PO Box 10945, Chicago, IL 60610, USA. Phone: 1-312-670-7827. Fax: 1-312-464-5831; 2) For delivery outside the Americas, contact JAMA & Archives Journals Reader Services Centre, PO Box 299, London, England WC1H 9TD. Phone: 44-(0)-171-383-6270. Fax: 44-(0)-171-383-6402.

REPRINTS—Authors place their reprint order at the time the edited typescript is reviewed and should allow 4 to 6 weeks for delivery following publication. Requests for individual reprints should be sent directly to the author at the address shown in the article.

For bulk reprint orders for distribution by commercial organizations, please contact Wanda Bartolotta, 500 Fifth Avenue #2210, New York, NY 10010. Phone: (212) 354-0050. Fax: (212) 354-1169. For reprint orders in limited quantities for distribution by educational organizations, please contact Joseph R. Rekash, 515 N State St, Chicago, IL 60610. Phone: (312) 464-2512. Fax: (312) 464-5835.

PERMISSIONS—Contact Laslo Hunyady, Permissions Assistant, 515 N State St, Chicago, IL 60610. Phone: (312) 464-2513.

ADVERTISING PRINCIPLES—Each advertisement in this issue has been reviewed and complies with the principles governing advertising in AMA scientific publications. A copy of these principles is available on request. The appearance of advertising in AMA publications is not an AMA guarantee or endorsement of the product or the claims made for the product by the manufacturer.

Publication Staff

Offices: 515 N State St Chicago, IL 60610

Editorial Processing Department, Specialty Journals

Director: Paula Glitman Manager: Barbara J. Clark Freelance Manager: Vickey Golden

Assistant Freelance Coordinator:

Diane L. Cannon

Senior Copy Editor/Atex Specialist:

Paul Frank Senior Copy Editor:

Mary E. Coerver Copy Editors: Gwen Chaffen

Brenda J. Gregoline

Specialty Journal Division Office

Assistant to the Publisher Marla Hall



Publishing Operations Division

Manager, Budgets & Costs: Bonnie Van Cleven

Office Manager: Karen Branham

Production Assistant:

Valerie Balkcom

Advertising & Production Department

Director: Vanessa Hayden Paper & Planning: Diane Darnell Manager, Advertising Services:

Carole Piszker Manager, Production Services:

Susan Price

Production Associates:

Karen Adams-Taylor Betty Frigerio Anita lackson

Debbie Pogorzelski Sarah Powell Jennifer Reiling

Christine M. Wagenknecht E. Ruth White

Production Assistant: Io Anne Turner

Electronic Production Department

Electronic Production Supervisor:

Linda Knott

Electronic Production Operators:

Gail Barrett Brenda Chandler-Haynes Michael L. Culbert Mary Ann Kuranda Sandra Lopez

Graphics Manager:

Charl Richey-Davis

Graphics Operators:

JoAnne Weiskopf Alicja Wojcik

Manager, Proofreading:

Teresa H. Omiotek

Proofreaders: David Antos

Daniel James Mary Kay Tinerella

Production Assistant:

Melanie Parenti

Distribution

Distribution Manager: Paul Gasiecki

Circulation Processing Department

Director: Beverly Martin

Circulation Development Department

Director: Ann Westerbeke

Licensing & Permissions Department

Director: Norman Frankel Indexing: Kathy Gaydar Permissions: Laslo Hunyady

Database & New Media

Manager: Emily Moreno **Electronic Coordinator:** Mary Ellen Johnston

Database Assistant: Peter Watkins

Reprints

Reprint Coordinator: Joseph Rekash

A MORE COMPLETE

ALEVE IS THE ONLY OTC ANALGESIC WITH:

THE ENDURANCE
OF 8-12 HOUR DOSING.

THE TOLERABILITY

THAT'S COMPARABLE TO IBUPROFEN

AND ACTIVITY OF NAPROXEN SODIUM.

RECOMMEND

ALEVE

NAPROXEN SODIUM 220 MG PAIN RELIEVER/FEVER REDUCER

A MORE COMPLETE OTC ANALGESIC.

©1995 Procter-Syntex Health Products Company VAR0043

ARCHIVES

OF

FAMILY MEDICINE

VOL 4 NO. 11, NOVEMBER 1995

Special Selection		Special Article	
Sheep Nasal Botfly (Oestrus ovis)	915	Prevention, Diagnosis,	923
Larvae Infestation of the Conjunctiva		and Management of Viral Hepatitis:	
Jose Miguel Risco, MD;		A Guide for Primary Care Physicians	
Fatima Al-Dosari, MD; Lynn Miller		Gary A. Noskin, MD, with the AMA	
. , ,		Advisory Group on Prevention, Diagnosis,	
		and Management of Viral Hepatitis	
Letters to the Editor			
Miscoding of Mental Health Diagnoses	917	Editorials	
and Stigmatization			
Neal Devitt, MD		Whose Data Are These, Anyway?	935
In Reply	917	David Nowels, MD	
W. Eugene Broadhead, MD, PhD	711		
W. Lugene Broudnedd, MD, PhD		Managed Care in JAMA and the	937
Rural Health Care	918	Archives Journals: A Call for Papers	
Roger K. Howe, MD	910	for Coordinated Theme Issues	
•		George D. Lundberg, MD	
In Reply	918		
John W. Saultz, MD			
		Commentary	
Living in Medicine		The Role of Intuitive Thinking	939
ů.		in the Diagnostic Process	737
Harrison's	920	Robert M. Peters, MD, MBA	
Jeanne Parr Lembau PhD		Robert M. 1 ctc/3, MD/1	

American Medical Association

Physicians dedicated to the health of America



Copyright 1995 by the American Medical Association. All rights reserved. Reproduction without permission is prohibited.

All articles published, including editorials, letters, and book reviews, represent the opinions of the authors and do not reflect the policy of the American Medical Association, the Editorial Board, or the institution with which the author is affiliated, unless this is clearly specified.

James S. Todd, MD

Executive Vice President

Kenneth E. Monroe

Deputy Executive Vice President

James F. Rappel

Group Vice President,

Business and Management Services George D. Lundberg, MD

Editor in Chief, Scientific

Information and Multimedia

Robert L. Kennett

Vice President, Publishing

Michael D. Springer Publisher

Mary C. Steermann

Director, Publishing Operations Division

Cheryl Iverson

Director, Editorial Processing Division

Peter L. Payerli

Director, Advertising Sales

Geoffrey A. Flick

Manager, Marketing Services

Advertising Offices: East: Phillip B. Altamore, Peter G. Messina, John L. Reeves, 119 Cherry Hill Rd, 3rd Flr, Parsippany, NJ 07054 (201) 263-9191. Midwest/West: Monica E. Brent, 515 N State St, Chicago, IL 60610 (312) 464-2470. AMA Physician Recruitment Advertising Department: Carri Lynch, Supervisor, 800-262-2260.

An unbelievable offer for 2 unbeatable references!

Order both books NOW; SAVE 10% on each!



Rings with success! Conn's CURRENT THERAPY 1996

Where do you find over 1,000 proven therapies for over 300 medical conditions? In the latest volume of Conn's

CURRENT THERAPY!

The new 1996 volume features 297 up-to-theminute articles-283 of which are completely new

or revised-making it the source you'll turn to first for fast, effective management,

With contributions from 430 international experts. Dec. 1995. Over 1310 pp. Illustd.

Special, limited-time price-\$49.50-SAVE 10% off the regular price of \$55.00. Order #W6259-5/SCONP*.

CALL TOLL-FREE 1-800-545-2522

8:30-7:00 Eastern Time to order! Be sure to mention DM#33657. Or complete, detach, and mail the form to the address below

SAVE on both books today! ▼

Your master key to everyday practice! Saunders MANUAL OF MEDICAL PRACTICE A user-friendly

outline format speeds you to the symptoms, diagnosis, and treatment of more

than 318 common diseases and disorders. You'll find step-by-step coverage of nearly 60 office procedures . cross referencing from symptoms to disease chapters • a body system organization • and much more.

Saunders

Manual

Robert E. Rakel

 $P_{ractice}$

of Medical

With contributions from 414 experts. Jan. 1996. Over 1295 pp. Over 255 ills.

Only \$85.50 when you subscribe to the CURRENT THERAPY series — 10% off the regular price of \$95.00. Order #W5192-5.

Both references are edited by Robert E. Rakel, MD. Professor and Chairman, Department of Family Medicine, and Associate Dean for Academic and Clinical Affairs, Baylor College of Medicine, Houston, Texas

YES! w6259-5/SCONP* Please send my copy of Rakel: Conn's CURRENT THERAPY 1996 at the limited-time price of \$49.50-a 10% SAVINGS off of the regular price of \$55.00. I may review it and, if not completely satisfied, I may return it with the invoice within 30 days at no further obligation.

- W5192-5 Also send Rakel: Saunders MANUAL OF MEDICAL PRACTICE for only \$85.50 — a 10% savings. I understand when I order CURRENT THERAPY as a subscriber, I qualify for this $\it limited-time$ discount.
- ☐ W5192-5 Send only Saunders Manual at its regular price of \$95.00.
- * For your convenience, when you purchase a volume of Conn's CURRENT THERAPY, W.B. Saunders Co. enters you as a subscriber to future volumes and sends you annual announcements approximately 2 months before publication—saving you the trouble of reordering every year. If you wish to preview the new edition, do nothing, and we'll send you the volume as soon as it is available. Each new volume may be examined for 30 days, and may be returned for full credit. If you decide you no longer want to receive each new volume, use the advance notice to let us know of your decision...you always have at least 20 days to decide. You may cancel your subscription at any time. Please sign below.

Signature	WE I STREET		

W.B. SAUNDERS COMPANY

Order Fulfillment Department

				,	
Bill me later	☐ Check e	enclosed [VISA	MasterCard	AmEx
Card#	_/	_/	1_	Exp.	/
Prepaid orders sa Make checks paya purchase order t Name	able to W.B.	SAUNDERS			
Address				A AR PER	
City	SEASON.	State _	M. FY	_Zip	17.20
Telephone (_)		A LIMITED AND	0.742
OWN CATINDE	nc co.m.	THE 400C			

Professional references may be tax-deductible. Offer valid in USA only. Prices subject to change without notice. AFM 11/95 Imd1095 DM#33657



everyday

activities

In studies up to 5 years, cumulative GI side effects included diarrhea (14%), dyspepsia (13%), and abdominal pain (12%). In patients treated chronically with NSAID therapy, serious GI toxicity such as perforation, ulceration, and bleeding can occur. Contraindicated in patients who have shown hypersensitivity to aspirin, *Relafen*, or other NSAIDs. Should not be given to patients in whom aspirin or other NSAIDs induce asthma, urticaria, or other allergic-type reactions.

Please see brief summary of prescribing information on adjacent page.

Effective relief with a low incidence of peptic ulcer





RELAFEN

brand of nabumetone

Brief Summary: Consult full prescribing information before using

CLINICAL PHARMACOLOGY: Relater is a nonsteroidal anti-inflammatory drug (NSAID) that exhibits anti-inflammatory, analgesic and antipyretic properties in pharmacologic studies. As with other nonsteroidal anti-inflammatory agents, its mode of action is not known. However, the ability to inhibit prostaglandin synthesis may be involved in the

The parent compound is a prodrug, which undergoes hepatic biotransformation to the active component, 6-methoxy 2-naphthylacetic acid (6MNA), a potent inhibitor of prostaglandin synthesis.

INDICATIONS AND USAGE: Acute and chronic treatment of signs and symptoms of osteoarthritis and rheumatoid

CONTRAINDICATIONS: Patients (1) who have previously exhibited hypersensitivity to it; (2) in whom *Relaten*, aspirin or other NSAIDs induce asthma, urticaria or other allergic-type reactions.

WARNINGS: Remain alert for ulceration and bleeding in patients treated chronically, even in the absence of previous

In controlled clinical trials involving 1,677 patients treated with *Relaten* (1,140 followed for one year and 927 for two years), the cumulative incidence of p_{0.} titl culcers was 0.3% (95% Cl; 0%, 0.6%) at three to six months, 0.5% (95% Cl; 0.1%, 0.9%) at one year and 0.8% (95% Cl; 0.3%, 1.3%) at two years. Inform patients of the signs and symptoms of serious 6.1 toxicity and what steps to take if they occur. In patients with active peptic ulcer, weigh the benefits of *Relaten* therapy against possible hazards, institute an appropriate ulcer treatment regimen and monitor the patients' progress carefully.

In considering the use of relatively large doses (within the recommended dosage range), anticipate benefit sufficient to offset the potential increased risk of G.I. toxicity.

PRECAUTIONS: Because nabumetone undergoes extensive hepatic metabolism; no adjustment of Relaten dosage is generally necessary in patients with renal insufficiency. However, as with all NSAIDs, monitor patients with impaired renal function more closely than patients with normal renal function.

Evaluate patients with symptoms and/or signs suggesting liver dysfunction, or in whom an abnormal liver test has occurred, for evidence of the development of a more severe hepatic reaction while on Relatentherapy, if abnormal liver tests persist or worsen, if clinical signs and symptoms consistent with liver disease develop, or if systemic manifestations occurrieg, ocosinophilia, rash, etc.), discontinue Relaten. Use Relatencautiously in patients with severe henatic impairment

As with other NSAIDs, use Relaten cautiously in patients with a history of congestive heart failure, hypertension or other conditions predisposing to fluid retention.

Based on U.V. light photosensitivity testing, *Relaten* may be associated with more reactions to sun exposure than might be expected based on skin tanning types.

Physicians may wish to discuss with their patients the potential risks (see WARNINGS, PRECAUTIONS and ADVERSE REACTIONS) and likely benefits of NSAID treatment, particularly when the drugs are used for less serious conditions where treatment without NSAIDs may represent an acceptable alternative to both the patient and the physician.

Exercise caution when administering Relaten with warfarin since interactions have been seen with other NSAIDs.

In two-year studies conducted in mice and rats, nabumetone had no statistically significant tumorigenic effect. Nabumetone did not show mutagenic potential in the Ames test and mouse micronucleus test in vivo. However, nabumetone- and 6MNA-treated lymphocytes in culture showed chromosomal aberrations at 80 mcg/mL and higher concentrations (equal to the average human exposure to *Relaten* at the maximum recommended dose).

Nabumetone did not impair fertility of male or female rats treated orally at doses of 320 mg/kg/day before mating.

Pregnancy Category C: Nabumetone did not cause any teratogenic effect in rats given up to 400 mg/kg and in rabbits up to 300 mg/kg orally. However, increased post-implantation loss was observed in rats at 100 mg/kg orally and at higher doses (equal to the average human exposure to 6MMA at the maximum recommended human dose). There are no adequate, well-controlled studies in pregnant women. Use the drug during pregnancy only if clearly needed. Because of the known effect of prostaglandin-synthesis-inhibiting drugs on the human fetal cardiovascular system (closure of ductus arteriosus), use of *Relaten* during the third trimester of pregnancy is not recommended.

The effects of *Relaten* on labor and delivery in women are not known. As with other drugs known to inhibit prostaglandin synthesis, an increased incidence of dystocia and delayed parturition occurred in rats treated throughout pregnancy.

It is not known whether nabumetone or its metabolites are excreted in human milk, however, 6MNA is excreted in the milk of lactating rats. Because of the possible adverse effects of prostaglandin-synthesis-inhibiting drugs on neonates, *Relaten* is not recommended for use in nursing mothers.

Safety and efficacy in children have not been established.

Of the 1,677 patients in U.S. clinical studies who were treated with *Relaten*, 411 patients (24%) were 65 years of age or older. 22 patients (1%) were 75 years of age or older. No overall differences in efficacy or safety were observed between these older patients and younger ones. Similar results were observed in a one-year, non-U.S. postmarketing surveillance study of 10,800 *Relaten* patients, oil whom 4,577 patients (42%) were 65 years of age or older.

ADVERSE REACTIONS: Incidence 21%—Probably Causally Related—Diarrhea (14%), dyspepsia (13%), abdominal pain (12%), constipation*, flatulence*, nausea*, positive stool guaiac*, dry mouth, gastritis, stomatitis, vomiting, dizziness*, headache*, fatigue, increased sweating, insomnia, nervousness, somnolence, pruritus*, rash* tinnitus*, edema*

*Incidence of reported reaction between 3% and 9%. Reactions occurring in 1% to 3% of the patients are unmarked.

Incidence -1%— Probably Causally Related*—Anorexia, cholestatic jaundice, duodenal ulcer, dysphagia, gastric ulcer, gastroenteritis, gastrointestinal bleeding, increased appetite, liver function abnormalities, melena, asthenia, aqitation, anviety, confusion, depression, malaise, paresthesia, temor, vertigo, bullous reuptions, photosensitivity, urticaria, pseudoporphyria cutanea tarda, toxic epidermal necrohysis, vasculitis, weight gain, dyspnea, eosinophilic pneumonia, hypersensitivity pneumonita, bluminuria, austemia, hyperturicemia, interstitial nephritic syndrome, vaginal bleeding, abnormal vision, anaphylactoid reaction, anaphylaxis, angioneurotic edema.

Incidence <1%—Causal Relationship Unknown—Bilinubinuria, duodenitis, eructation, gallstones, gingivitis, glossitis, pancreatitis, rectal bleeding, siightmares, acne, alopecia, arythma multiforme. Stevens-Johnson Syndrome, angina, arrhythmia, hypertension, myocardial infarction, palpitations, syncope, thrombophilebitis, asthma, cough, dysuria, hematuria, impotence, renal stones, taste disorder, fever, chilis, anemia, leukopenia, granulocytopenia, thrombocytopenia, pranulocytopenia, thrombocytopenia, pranulocytopenia, thrombocytopenia, pranulocytopenia, thrombocytopenia, pranulocytopenia, thrombocytopenia, pranulocytopenia, demis, leukopenia, granulocytopenia, demis, leukopenia, granulocytopenia, demis, leukopenia, granulocytopenia, demis, demis, leukopenia, granulocytopenia, demis, d

OVERDOSAGE: If acute overdose occurs, empty the stomach by vomiting or lavage and institute general supportive measures as necessary. Activated charcoal, up to 60 grams, may effectively reduce nabumetone absorption. Coadministration of nabumetone with charcoal to man has resulted in an 80% decrease in maximum plasma concentrations of the active metabolite.

One overdose occurred in a 17-year-old female patient who had a history of abdominal pain and was hospitalized for increased abdominal pain following ingestion of 30 *Relatan* tablets (15 grams total). Stools were negative for occult blood and there was no fall in serum hemoglobin concentration. The patient had no other symptoms. She was given an H_c-receptor antagonist and discharged from the hospital without sequelae.

DOSAGE AND ADMINISTRATION: Recommended starting dose: 1000 mg taken as a single dose with or without food. Some patients may obtain more symptomatic relief from 1500 mg to 2000 mg daily. Dosages over 2000 mg daily have not been studied. Use the lowest effective dose for chronic treatment.

HOW SUPPLIED: Tablets: Oval-shaped, film-coated: 500 mg—white, imprinted with the product name RELAFEN and 500, in bottles of 100 and 500, and in Single Unit Packages of 100 lintended for institutional use only); 750 mg—beige, imprinted with the product name RELAFEN and 750, in bottles of 100 and 500, and in Single Unit Packages of 100 (intended for institutional use only).

Store at controlled room temperature (59° to 86°F) in well-closed container; dispense in light-resistant container

500 mg 100's: NDC 0029-4851-20 500 mg 500's: NDC 0029-4851-25 500 mg SUP 100's: NDC 0029-4851-21

750 mg 100's: NDC 0029-4852-20 750 mg 500's: NDC 0029-4852-25 750 mg SUP 100's: NDC 0029-4852-21

BBS-RL17



Philadelphia, PA 19101 ©SmithKline Beecham, 1994

To earn and display with pride

American Medical Association

Physicians dedicated to the health of America



Physician's Recognition Award

has fulfilled the requirements for the Physician's Recognition Award in Continuing Medical Education.

The AMA Physician's Recognition Award lets your patients, your hospital, and your colleagues know that you are continually expanding your knowledge and improving your skills. One hour of CME each week, 50 hours a year, and you can be eligible to receive this prestigious proof of your voluntary achievements in programs of Continuing Medical Education.

Facts about the Physician's Recognition Award

You need just 50 hours of CME - about 1 hour per week. 20 hours must be AMA PRA education hours, the remainder may be either Category 1 or Category 2 hours.

- · One, two or three year certificates are provided, based on your needs.
- Your CME can be reported at any time.
- · You can fax or mail your application.
- PRA staff will review hospital CME transcripts in place of the application form.
- · A certificate with Special Commendation for Self-Directed Learning is available.
- The PRA certificate is accepted by many specialty societies as satisfying CME requirements and it is reciprocal with 4 state medical society certificate programs - CA, NJ, VA and PA.

Call today to receive information and your application for the Physician's Recognition Award. Materials are available by mail or fax. Call 800 621-8335, and press 4 for a fax application.

American Medical Association

Physicians dedicated to the health of America



Patients prefer cough tablets, and so will you when you see the unique Brontex formula.



FROM THE MAKERS OF ENTEX® PRODUCTS

CODEINE PHOSPHATE...10r GUAIFENESIN.....300mg

RIGHT FORM, RIGHT FORMULA.

Because Brontex contains codeine, some patients may experience dizziness, sedation, nausea, emesis, and constipation. Please see brief summary of prescribing information on next page.

- In a recent survey among 100 cough sufferers who took Brontex tablets and a prescription cough liquid in the past 12 months. Survey conducted via geographically dispersed pharmacies. 71M or patients expressed a preference for the tablet form, 24% of patients expressed a preference for liquid form, and 5% of patients expressed on preference for either form. Data on file.
 † The most commonly prescribed dose of most codeine/gualifenein products is 1 teaspoon (1994 NDTI data). Recommended adult dosage for most codeine/gualifenein products is 2 teaspoons every 4 hours.



RIGHT FORM, RIGHT FORMULA.



Effective cough relief in a tablet form that patients prefer more than 2:1.

At a 10 mg codeine dose, only Brontex provides a therapeutic level of an expectorant (per Federal guidelines).

Competitors' liquids don't.

Brontex® hate/guaifenesin) tablets

....300 mg

INDICATIONS AND USAGE: Temporarily relieves cough due to minor throat and bronchial irritation as may occur with a cold, or inhaled irritants. Helps loosen phlegm (mucus) and thin bronchial secretions to rid the bronchial passageways

Or point-sortier indicuss.

CONTRAINDICATIONS: Brontex tablets are contraindicated in patients with known hypersensitivity to any of its ingredients. Brontex tablets are contraindicated for use in patients with asthma.

WARNINGS: Codeine is not recommended for use in pediatric patients under 2 years of age. Pediatric patients under 2 years may be more susceptible to the respiratory depressant effects of codeine, including respiratory arrest, coma, and

fleath.

PRECAUTIONS: General: Codeine should be used with extreme caution in patients with severe CNS depression, respiratory depression, or those prone to respiratory depression, acute alcoholism, chronic pulmonary disease and those with substantially decreased respiratory reserve. Codeine should be administered with caution in patients with acute abdominal conditions, convulsive disorders, significant hepatic or renal impairment, lever, hypothyroidism, Addison's disease, ulcerative collitis, prostatic hypertrophy, in patients with recent gastrointestinal or urinary tract surgery, and in the very young or elderly or debilitated patients.

Administration of codeine may be accompanied by histamine release and should be used with caution in pediatric patients with atop.

pediatric patients with atopy.

Dosage of codeine should not be increased if cough fails to respond; an unresponsive cough should be reevaluated in 5

Dosage of codeine should not be increased if cough fails to respond; an unresponsive cough should be reevaluated in 5 days or soone for possible underlying pathology, such as foreign body or lower respiratory tract disease. Codeine may cause or aggravate constipation.

Hypotensive Effects: Codeine may produce hypotension in ambulatory patients.

Hypotensive Effects: Codeine may produce hypotension in ambulatory patients.

Head Injury and Increased intracranial Pressure: The risk of respiratory depression and elevation of cerebrospinal fluid pressure is increased by opiata-agonists, including codeine, in the presence of head injury, intracranial lesions, or a pre-existing increase in intracranial pressure. They also may produce adverse reactions such as sedation and pupillary changes which may obscure the clinical course of patients with head injuries.

Respiratory Conditions with Productive Cough or Chronic Respiratory Disease: The risks and benefits of opiate agonists or cough suppressants, including codeine, should be carefully considered in illness associated with productive cough or in chronic respiratory disease where interference with ability to clear the tracheobronchial tree of secretions would have a deleterious effect on the natients' respiratory function.

or cough suppressants, including codeline, should be carefully considered in miress associated with productive cough or in chronic respiratory disease where interference with ability to clear the tracheobronchial tree of secretions would have a deleterious effect on the patient's respiratory function.

Information for Patients: Brondex tablets may cause marked drowsiness or may impair the mental and/or physical abilities required for the performance of potentially hazardous tasks, such as driving a vehicle or operating machinery. Ambulatory patients should be told to avoid engaging in such activities until it is known that they do not become drowsy or dizzy from Brontex tablets. Pediatric patients should be supervised to avoid potential harmin bilker diding or in other hazardous activities. The concomitant use of alcohol or other central nervous system depressants, including opiate agonists, sedatives, hypnotics, and tranquilizers, may have an additive effect and should be avoided or their dosage reduced. Codeline, like other opiate agonists, may produce orthostatic hypotension in some ambulatory patients. Patients should be cautioned accordingly.

Drug interactions: Caution should be used when taking this product with CNS depressants including alcohol, sedatives, tranquilizers and drugs used for depression, especially monoamine oxidase inhibitors (MAOIs). These combinations may cause greater sedation than is caused by the products used alone.

Drug/Laboratory Test Interactions: Guarfensia has been reported to interfere with clinical laboratory determinations of urinary5-rhydroxyindoleacetic acid (5-HIAA) and urinary availulymandelic acid (VMA).

Because opiate agonists may increase biliary tract pressure, with resultant increases in plasma amylase or lipase levels, determination of these enzyme levels may be unreliable for 24 hours after an opiate agonist has been given.

Carcinogenessis, Mutagenessis, Impairment of Fertility: Studies with Brondex tablets in animals to evaluate carcinogenic, or impairment of f

Program with codeline in task and time to examine the Pregnancy Pregnancy.

Teralogenic Effects: Pregnancy Category C. Animal reproduction studies have not been conducted with Brontex tablets. It is also not known whether Brontex tablets can cause fetal harm when administered to a pregnant woman or can affect reproduction capacity. Brontex tablets should be given to a pregnant woman only if clearly needed.

Studies with codeine in hamsters and mice to evaluate its developmental toxicity potential have been reported by the National Toxicology Program. Codeine produced a decrease in mean fetal weight in both hamsters and mice, but did not produce structural malformations.

Nonteratogenic Effects: Dependence has been reported in newborns whose mothers took opiates regularly during pregnancy. Signs of withdrawal include irritability, excessive crying, tremors, hyperreflexia, fever, vomiting, and diarrhea. These signs usually disappear during the first few days of life.

Brontex® (codeine phosphate/quaifenesin) tablets

Labor and Delivery: Use should be avoided during labor and delivery. Opiates cross the placental barrier. The closer to delivery and the larger the dose used, the greater the possibility of respiratory depression in the newborn. If the mother received opiates during labor, the newborn should be closely observed for signs of respiratory depression. Resuscitation, and in severe cases, naloxone may be required. Codeine may also prolong labor.

Nursing Mothers: Codeine is excreted in breast milk in amounts that are probably insignificant when given at usual herapeutic dose. It is not known whether pualreness in sexcreted in breast milk. Caution should be exercised when Brontex tablets are administered to a nursing mother. The possibility of clinically important amounts of codeine being excreted in breast milk in individuals abusing ocodeine should be considered.

Pediatric Use: Brontex tablets are not recommended for use in pediatric patients below the age of 12 years. Brontex liquid is not recommended for use in pediatric patients below the age of 6 years.

ANVERSE REACTIONS:

References.
1. Cold, Cough, Allergy, Bronchodilator, and Antiasthmatic Drug Products for Over-the-Counter Human Use;
Expectorant Drug Products for Over-the-Counter Human Use;
Final Monograph, Final Rule. Federal Register, Vol. 54,
No. 38, Tuesday, February 28, 1989.
Please see brief summary of prescribing information below.

ADVERSE REACTIONS:

Nervous System: CNS depression, particularly respiratory depression, light-headedness, dizziness, sedation, euphoria, dysphoria, headache, transient hallucination, disorientation, visual disturbances, and convulsions.

Cardiovascular: Tachycardia, bradycardia, palpitation, faintness, syncope, orthostatic hypotension (common to opiate

agapoists), and circulatory depression.

Gastrointestinal: Nausea, vomiting, stomach pain, constipation, and biliary tract spasm. Patients with chronic ulcerative colitis may experience increased colonic motility; in patients with acute ulcerative colitis, toxic dilation

flas usen reported.

Genitourinary: Oliguria and urinary retention; antidiuretic effect has been reported (common to opiate agonists).

Allergic: Infrequent pruritus, urticaria, angioneurotic edema, faryngeal edema, and rare anaphylactic reaction.

Other: Flushing of the face, sweating, and weakness.

DRUG ABUSE AND DEPENDENCE: Brontex tablets are a Schedule III Controlled Substance. Brontex liquid is a Schedule V

Codeine is known to be subject to abuse; however, the abuse potential of oral codeine is lower than that of most other opiate agonists because of its lower potency at therapeutic doses. However, codeine must be administered only under close supervision to patients with a history of drug abuse or dependence.

al dependence, physical dependence, and tolerance are known to occur with codeine

Signs and Symptoms: Serious overdose with codeine is characterized by respiratory depression (a decrease in respiratory rate and/or tidal volume, Cheynre-Stokes respiration, cyanosis), extreme somnotene progressing to stupor or coma, miosis (mydriasis may occur in terminal necrosis or hypoxia), skeletal muscle flaccidity, cold and clammy skin, and sometimes bradycardia and hypotension. In severe overdosage, apnea, circulatory collapse, cardiac arrest and death may

Sometimes bradycardic and hypotension. In severe overloosage, apinea, circulatory conapse, cardiac arrest and obean may occur.

Treatment. The treatment of overdosage should provide symptomatic and supportive care. Primary attention should be given to the reestablishment of adequate respiratory exchange through provision of a patent airway and the institution of assisted or controlled ventilation as necessary. The narcotic antagonist naloxone is a specific antidote against respiratory depression resulting from overdosage or unusual sensitivity to opiate agonists, including codeline. Therefore, an appropriate dose of naloxone hydrochloride (see package insert) may be administered, preferably by the intravenous route, and simultaneously with efforts at respiratory resuscitation. Since the duration of action of codeline may exceed that of the antagonist, the patient should be kept under continued surveillance and repeated doses of the antagonist should be administered in the absence of clinically significant respiratory or cardiovascular depression. Oxygen, intravenous fluids, vasopressors and other supportive measures should be employed as indicated. If the amount ingested is considered dangerous or excessive, induce vomiting with ipecac syrup unless the patient is convulsing, comatose, or has lost the gag reflex, in which case perform gastric lavage using a large-bore tube. If indicated, follow with activated charcoal and a saline cathartic.

DOSAGE AND ADMINISTRATION:

Adults and pediatric patients 12 years of age and older: 4 teaspoontuls every 4 hours. Pediatric patients 50 years of age: 2 teaspoonfuls every 4 hours.

Brontex tablets are not recommended for pediatric patients under 12 years of age.

Liquid: Adults and pediatric patients 12 years of age and older: 4 teaspoontuls every 4 hours. Pediatric patients 6 to under 12 years of age: 2 teaspoonfuls every 4 hours.

How SupPLIED:

Brontex tablets are available, as a red, capsule-shaped tablet, embossed "BRONTEX".

Brontex tablets are available as a red, capsule-shaped tablet, embossed "BRONTEX". NDC 0149-0440-01 bottle of 100.

Brontex liquid is available as NDC 0149-0441-16 1 pint (473 mL) bottle.

Store at controlled room temperature (59°-86°F or 15°-30°C). CAUTION: Federal law prohibits dispensing without prescription

Procter & Gamble Pharmaceuticals

Procter&Gamble

Members Invited

National Health Council December Events

What?

December 13: The National Health Council's 75th Anniversary Gala Reception

December 14: The 42nd National Health Forum

Where?

Hyatt Regency Capitol Hill, Washington, DC



When?

December 13: Diamond Anniversary Gala Reception 5:30–7:30 pm

December 14: 42nd National Health Forum on "Quality Managed Care: Meeting the Needs of High-Risk Patients and Populations"—8:45 am until 5:00 pm

Who?

Shakers and Movers in Health Care (President and Mrs. Clinton have been invited, along with key members of the Cabinet, leaders and key staff in the Congress, members of all Council Member organizations, and selected guests from the private and public sectors)

For more details, call NHC on 202-785-3910 or FAX this completed form to 202-785-5923

Congratulations on the 1995 events celebrating the 75th anniversary of the National Health Council.

TO: Joseph C. Isaacs, President National Health Council 1730 M Street, NW #500 Washington, DC 20036

past 75 years. Please send more details.

VIA FAX: 202-785-5923

Name _______ Title ______

Organization ______ Position ______ State _____ Zip_____ + _____

Please ensure that I receive an invitation to both the 75th Anniversary Gala Reception on December 13 and the 42nd National Health Forum.

I am interested in the Commemorative Journal to be released during the 75th Anniversary.

I understand that it will feature historical vignettes highlighting progress in healthcare over the

Reader Information

CD/ROM

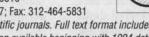
JAMA & Archives Journals

Subscriber Services, American Medical Association

515 North State Street, Chicago, IL 60610

Phone: 800-AMA-2350/312-670-7827; Fax: 312-464-5831

Electronic subscription to AMA scientific journals. Full text format includes color graphics and line art. Information available beginning with 1994 data.





Visit the AMA's new home page on the World Wide Web: http://www.ama-assn.org

Access current abstracts from JAMA and the Archives journals. full text of the new Archives Journal Club/Women's Health,

article highlights from American Medical News, career opportunities in the Physician Recruitment section, immediate links to other pertinent medical resources on the Internet, and much more.



Ovid Technologies, Inc.

333 Seventh Avenue, New York, NY 10001 Phone: 212-563-3006; Fax: 212-563-3784

Full-text articles from JAMA

Dialog Information Services, Inc.

3460 Hillview Avenue, PO Box 10010, Palo Alto, CA 94303

Phone: 800-3-DIALOG; Fax: 415-858-7069 Full-text articles from JAMA and the Archives

Information Access Company

362 Lakeside Drive, Foster City, CA 94404 Phone: 800-227-8431; Fax: 415-378-5369

Full-text articles from JAMA, the Archives and American Medical News

DOCUMENT DELIVERY

Copies of complete articles from JAMA and the Archives journals

Genuine Article/Institute for Scientific Information 3501 Market Street, Philadelphia, PA 19104

Phone: 215-386-0100, ext. 1140-1145; Fax: 215-386-4343

and 215-222-0840: Internet: TGA @ ISINET.COM

Uncover Company

3801 E. Florida, Suite 200, Denver, CO 80210

Phone: 303-758-3030; Fax: 303-758-5946; Internet: database.carl.org

500 Sansome Street, Suite 400, San Francisco, CA 94111

Phone: 800-248-0360: Fax: 415-433-0100

ALERT SERVICE

Individual Inc.

8 New England Executive Park West, Burlington, MA 01803

Phone: 800-866-2266; Fax: 617-273-6060

Provides abstracts only for current issues of JAMA

and the Archives by fax

MICROFILM

HMI

300 North Zeeb Road, Ann Arbor, MI 48106-1346 Phone: 313-761-4700; Fax: 313-973-2088

JAMA and the Archives journals available





For information regarding subscriptions, change of address, missing issues, or purchasing back issues, please contact Subscriber Services Center, PO Box 10945, Chicago, IL 60610, at the numbers below. The Center's hours are between 8:30 am and 4:30 pm CST.

JAMA BOUND VOLUMES

Preserve a complete year of JAMA with an archival, bound volume set. Issues are printed on acid-free paper and include full-color covers. Each compact volume holds six months of issues and is just 2 1/4 inches thick for easy handling. Bound volume sets are available beginning with 1994. See information below to order. Please specify 1994 or 1995 subscription year when ordering.

SINGLE COPY SALES

Issues published in the last two years are available for purchase, subject to availability. Single copy rates for delivery in the US are: \$11 per copy of JAMA; \$16 per copy of the Archives journals; and \$8 per copy of American Medical News. Prepayment is required. Issues can be ordered by phone, mail, or fax through Subscriber Services at the numbers below.

REPRINTS

Authorized reprints may be purchased in quantities of 300 or more. For smaller quantities, back issues may be purchased at the single copy rate. For prices and ordering information, contact the Reprints Coordinator. PO Box 10945, Chicago, IL 60610. Phone: 312-464-2521.

PHYSICIAN RECRUITMENT ADVERTISING

JAMA physician recruitment advertising rates are \$4.25 per word, per issue (bold type is \$4.65 per word, per issue), with a minimum of 20 words. Blind Box Service is available at an additional cost of \$20 per issue. For further information and rates on physician recruitment advertising and network buys for all AMA publications, contact an AMA Physician Recruitment Representative at 312-464-2475/2490/2491/4485; Fax: 312-464-5909.

SUBSCRIBE TO AMA PUBLICATIONS

For information on any of these AMA publications, or to place an order, contact Subscriber Services at 800-AMA-2350 (Fax: 312-464-5831). A surcharge for expedited airmail delivery will be added for all orders outside the US. Mail your order to: Subscriber Services Center, PO Box 10945, Chicago, IL 60610.

1995 Subscription Rates Individual	Institution
JAMA: The Journal of the American	
Medical Association (48 issues)	\$140
Archives of Dermatology (12 issues)	\$150
Archives of Family Medicine (12 issues)	\$105
Archives of General Psychiatry (12 issues)	\$110
Archives of Internal Medicine (22 issues) \$115	\$135
Archives of Neurology (12 issues)	\$175
Archives of Ophthalmology (12 issues) \$110	\$125
Archives of Otolaryngology-	
Head & Neck Surgery (12 issues) \$125	\$145
Archives of Pediatrics & Adolescent Medicine (12 issues)\$100	\$125
Archives of Surgery (12 issues)\$100	\$115
American Medical News (48 issues)	\$139
New! JAMA Bound Volumes (2 archival volumes) Set \$ 95	\$ 95

PHONE: 312-670-SUBS [670-7827]

FAX: 312-464-5831


E-MAIL: AMA-SUBS@AMA-ASSN.ORG





What will you do when sued for breach of contract?

What you should know before you sign a physician employment contract.



Most suits brought by medical entities for breach of contract allege violation of covenants not to compete, also known as restrictive covenants. Physicians entering their first employment following residency training too often anticipate a permanent career relationship and sign contracts containing restrictive covenants. These may result in a severe economic hardship for the physician if the physician is forced to relocate after a brief period of employment.

How to Negotiate a Physician's Employment Contract, just published by the American Medical Association (AMA), provides an extensive review of cases involving judicial treatment of restrictive covenants and numerous other issues physicians and employers need to know before signing an employment contract. These include compensation, essential information about the Americans with Disabilities Act, impact of income taxes on various forms of compensation and an overview of the Stark II self-referral legislation.

A basic specimen form of a physician's employment agreement, a checklist for preparing an employment contract and an array of optional and alternative clauses are also included.

Written for both employers and physicians, this new publication offers a road map for exploring every critical aspect of a contract and for paving the way to a satisfactory relationship between employer and employee. Published June, 1995. 43 pages.

How to Negotiate a Physician's Employment Contract

Order #: OP653795UA AMA member price: \$29.95 Nonmember price: \$40.00

800 621-8335

Appropriate US State or Canadian sales tax plus shipping and handling will be added as applicable. Visa, MasterCard, Optima or American Express accepted.

American Medical Association

Physicians dedicated to the health of America



Before You Buy...

Consider the Benefits of Leasing with AT&T Capital.



Minimize your time investment.

Time is one of your most precious assets. Buying or leasing a car can be very time consuming. So let AT&T Capital work for you. You can lease the vehicle of your choice without ever leaving your office! Just call us and we'll locate the best deal available on the model

of your choice – foreign or domestic – at a dealership near you. And when you're ready for a new vehicle, leasing eliminates the hassle of selling a used car. You simply return the vehicle at the end of the lease after all lease obligations have been met.

Maximize your cash flow.

With leasing, you conserve capital. No down-payment is required at the beginning of a lease, so the money you conserve is available for alternate uses.

Leasing a car typically results in lower monthly payments than installment financing. You only pay for and have use of the vehicle during the term of the lease.

Maintain flexible options.

Auto leasing gives you the flexibility to drive a new car every few years. If your vehicle needs change during the term of the lease, you may buyout your existing lease at any time after 12 months, return the vehicle, and apply for a new vehicle that better suits your current needs.



Call: 1 800-262-AUTO

AT&T Capital Corporation - We Give Your Business The Credit It Deserves





ver the past 15 years, eight large controlled clinical trials of antihypertensive therapy in the elderly have clearly documented that treatment is associated with a reduction in the incidence of strokes. The meta-analysis of these data reported in the article by Pearce et al clearly demonstrates a reduction of 18% in the incidence of coronary heart disease, a 35% reduction in the incidence of strokes, and a significant reduction in mortality rate, along with a blood pressure reduction of 15/6 mm Hg (systolic/diastolic) over approximately a 5-year period. Further analysis of these results suggests that diuretics and \(\theta\)-blockers were equally efficacious for stroke prevention, but diuretics may be superior in terms of reducing coronary heart disease events and the all-cause mortality rate.

The results of this meta-analysis as well as those of the Systolic Hypertension in the Elderly Program and the Medical Research Council Hypertension Trial support the concept that the practioner should be more aggressive in lowering blood pressure in the geriatric population. Furthermore, the treatment of systolic hypertension, which is relatively common in this

population, is as important, if not more critical, in the treatment of diastolic hypertension.

Based on the available data, it appears that therapy with low-dose diuretics (25 mg or less of hydrochlorothiazide) should be the cornerstone of therapy for both systolic and diastolic hypertension in the elderly. Indeed, low-dose diuretic therapy is generally well tolerated and does not cause clinically relevant metabolic problems in this population. In contrast to negative notions held in the past regarding compliance and tolerance issues in antihypertensive therapy, we now know that compliance is at least as good as it is in younger individuals. Thus, we have relatively inexpensive, generally well tolerated antihypertensive medications that have been proven to reduce the incidence of stroke and coronary events and the all-cause mortality rate. Unfortunately, this information has not been adequately conveyed to many practitioners who still do not appreciate the tremendous benefits of treating elevated blood pressures in the most rapidly growing patient population in the United States and other Westernized countries: the elderly.

James R. Sowers, MD Wayne State University School of Medicine Detroit, Mich

http://www.ama-assn.org

YOUR ACCESS TO THE WORLD OF MEDICINE

- Abstracts, tables of contents and medical news briefs
- Weekly science news releases
- Current career opportunities
- Full text of Archives Journal Club/ Women's Health
- Links to other medical resources
- More features coming soon!

American Medical Association

Physicians dedicated to the health of America




We thank Sheila M. McNab, Buys Ballot Laboratory, University of Utrecht (the Netherlands) for translating this article into English and Didi M. W. Kriegsman, Vrije Universiteit Amsterdam (the Netherlands), for her statistical advice.

Correspondence to Institute for Research in Extramural Medicine, Vrije Universiteit Amsterdam, Van der Boechorststraat 7, 1081 BT Amsterdam, the Netherlands (Dr Onwuteaka-Philipsen).

REFERENCES


- Van der Wal G, van Eijk JTM, Leenen HJJ, Spreeuwenberg C. Euthanasia and assisted suicide, I: how often is it practised by family doctors in the Netherlands? Fam Pract. 1992;9:130-134.
- Van der Wal G, van Eijk JTM, Spreeuwenberg C. Euthanasia and assisted suicide, II: do Dutch family doctors act prudently? Fam Pract. 1992;9:135-140.
- Van der Wal G, Muller MT, Christ LM, Ribbe MW, van Eijk JTM. Voluntary active euthanasia and physician-assisted suicide in Dutch nursing homes: requests and administration. J Am Geriatr Soc. 1994;42:620-623.
- Muller MT, van der Wal G, van Eijk JTM, Ribbe MW. Voluntary active euthanasia and physician-assisted suicide in Dutch nursing homes: are the requirements for prudent practice properly met? J Am Geriatr Soc. 1994;42:624-629.
- Van der Maas PJ, van Delden JJM, Pijnenborg L, Looman CWN. Euthanasia and other medical decisions concerning the end of life. *Lancet*. 1991;338:669-674.
- De Haan M, Ribbe MW. General practice and nursing home medicine: a comparison [in Dutch]. Ned Tijdschr Geneeskd. 1993;137:2629-2701.
- 7. Final report of the Dutch State Commission on Euthanasia: an English sum-

- mary. Bioethics. 1987;1:163-174.
- Pronouncement Supreme Court 21 June 1994 [in Dutch]. Med Contact. 1994; 49:917-918.
- Public Verdict, Medical Disciplinary Court, Amsterdam, March 30, 1995 [in Dutch].
- Kuhse H, Singer P. Doctors' practices and attitudes regarding voluntary euthanasia. Med J Aust. 1988;148:623-627.
- Kinsella TD, Verhoef MJ. Alberta Euthanasia Survey, 1: physicians' opinions about the morality and legalization of active euthanasia. Can Med Assoc J. 1993:148:1921-1926.
- Stevens CA, Hassan R. Management of death, dying and euthanasia: attitudes and practices of medical practitioners in South Australia. J Med Ethics. 1994; 20:41-46.
- Shapiro RS, Derse AR, Gottlieb M, Schiedermayer D, Olson M. Willingness to perform euthanasia, a survey of physician attitudes. Arch Intern Med. 1994; 154:575-584.
- Ward BJ, Tate PA. Attitudes among NHS doctors to requests for euthanasia. BMJ. 1994;308:1332-1334.
- Cohen JS, Fihn SD, Boyko EJ, Jonsen AR, Wood RW. Attitudes toward assisted suicide and euthanasia among physicians in Washington State. N Engl J Med. 1994;331:89-94.
- Bachman JG, Doekas DJ, Lichtenstein RL, Alcser KH. Assisted suicide and euthanasia in Michigan. N Engl J Med. 1994;331:812-813.
- Kimsma GK, van Leeuwen E. Dutch euthanasia: background, practice, and present justifications. Camb Q Healthc Ethics. 1993;2:19-35.
- Battin MP. Euthanasia: the way we do it, the way they do it. J Pain Symptom Manage. 1991;6:298-305.
- Van der Wał G, Dillmann RJM. Euthanasia in the Netherlands. BMJ. 1994;308: 1346-1349.
- Jecker NS. Physician-assisted death in the Netherlands and the United States: ethical and cultural aspects of health policy development. J Am Geriatr Soc. 1994;42:672-678.



Now with an expanded focus — from infancy to young adulthood

A unique resource for pediatrics in a time of change



Selected recent topics from Archives of Pediatrics & Adolescent Medicine

- The Prone Sleeping Position & SIDS
- Pertussis in Fully Immunized Adolescents
- Early Recognition of Autism
- Timing and Rate of Sexual Maturation and the Onset of Cigarette and Alcohol Use Among Teenage Girls
- A Program Developing Residents as Teachers
- Recurrent Intussusception

rchives of Pediatrics & Adolescent Medicine, incorporating AJDC: American Journal of Diseases of Children, has been a trusted voice in childrens' health for over 80 years. To better serve the changing needs of the specialty, the journal now focuses on the entire range of pediatrics ... from newborns to young adults.

Knowledge that meets daily practice needs

The new Archives is a practical forum for articles, debate and information applicable to clinical decision-making. In-depth coverage of the latest advancements and common problems in patient care are fully addressed in the journal's wide-ranging editorial content.

Expansive coverage of pediatric care

Archives of Pediatrics & Adolescent Medicine examines the complex issues facing the specialty, both today and in the future. Look to the Archives for a diversity of articles on the clinical, scientific and social issues relevant to pediatric and adolescent care.

The latest peer-reviewed, primary source material

Original articles are comprehensive yet concise, and include quick-reading abstracts. Published monthly by the world's leading medical authority, Archives of Pediatrics & Adolescent Medicine provides the latest insights into pediatric primary care today.

The new resource for clinical advances in the care of children and adolescents.

SUBSCRIBE TODAY!

American Medical Association
Physicians dedicated to the health of America



Yes! Please enter my one-year subscription (12 issues) to	Archives of Pediatrics & Adolescent Medicine for \$100.
☐ My check made payable to the AMA is enclosed.	Name (Please Print)
Please charge my subscription to:	☐ MD/D0 ☐ Other (Please Specify)
☐ Visa ☐ MasterCard ☐ American Express	Address
Card #	
Exp. / Signature	City/State/Zip
Institution rate is \$125. Individual rate does not apply if payment is made through an institution. Washington, DC residents add 6% sales tax. Canada residents add 7% GST (R 126 225 556). An airmail delivery surcharge of \$35 for individual orders (\$40 surcharge for institution orders) will be applied to all orders outside the US. Rates subject to change.	Mail to: American Medical Association P.O. Box 10945 Chicago, IL 60610 USA
For fast service, call toll-free 1-800-AMA-2350 or fax your	order to 312-464-5831 today!

Medical Practice Databank

Fast Stats

Current Data on the Physician Market

This new 1995 edition of *Physician Marketplace Statistics* provides the very latest statistics – at the most detailed level possible – for answering questions about the practice environment of today's patient care physician. This edition is published only 8 weeks after the survey data are processed so you are using the most timely information available.


This year's edition, available in textbook and diskette, includes new tables on federal physicians and physician involvement with capitated managed care contracts by specialty, practice size and type including geographic regions.

Topics covered in the tables include:

- · weeks worked
- · hours and visits in different settings
- · fees for visits
- expenses for six categories
- physician net income
- Medicare practice characteristics
- physician revenue by source of payor
- involvement with managed care systems
- · distribution of physicians by employment status

Statistics are broken out for 18 specialties, 9 geographic regions and the ten largest states (excluding income). Softbound, 150 pages, over 100 tables and 25 figures.

Published December 1995.



Physician Marketplace Statistics 1995

ISBN: 0-89970-736-X Order #: OP193195VC

AMA member price: \$199.95 Nonmember price: \$329.95

800 621-8335

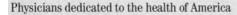
Visa, American Express, MasterCard and Optima accepted

Mail your check to Order Department, AMA, PO Box 7046, Dover, DE 19903.

Sales Tax Chart			Shipping & H	andling		
AZ 7.05	IA	6	NJ	6		
CA 8.25	IL	8.75	NY	8.25	\$150-\$199.99	\$15.95
CT 6	MN	7	WI	5.50	Over \$200	\$19.95
DC 6	NC	6				

Canadian residents add 7% Goods and Service Tax.

American Medical Association





Now get the article you need within 24 hours!

Information fast . . . information complete

Now there's a convenient way to get the article you need when you need it. Dooment delivery puts any article from the American Medical Association (AMA) clinical journals at your fingertips, complete with charts, figures and graphics. Articles from any issue of JAMA and the Archives journals are available, whether they were published last week or even decades asp.

Order by phone, fax or computer

ts guidk and convenient to arrange deliver you an article using the sources below. Ablack and white copy of the article will be sert within 24 hours of your order. Articles can be delivered by fax, or you can choose from other delivery options, including aremidit service.

When you need an article that was published in JAMA on the Archives journals, and time is important, contact these sources for fast downert delivery

The Cenuire Article

Institute for Scientific Information

3501 Market Street

Philadelphia, PA 19104

Phone: 1-215-386-0100, ext 1140-1145 Fax: 1-215-386-4343 and 1-215-222-0840

Internet: ICACISINET.COM

The Uncover Company

3901 E. Florida Ave., Suite 200

Denver, CO 80210, USA

Phone: 1-800-787-7979

Fax: 303-758-5946

Internet: detabase.carl.org

UMI InfoStore

500 Sansone Street, Suite 400

San Francisco, CA 94111 Phone: 1-800-248-0360

Fax: 415-433-0100







Articles available from these AMA journals:

JAMA: The Journal of the American Medical Association Archives of Dermatology • Archives of Family Medicine Archives of General Psychiatry · Archives of Internal Medicine Archives of Neurology · Archives of Ophthalmology Archives of Otolar yngology-Head & Neck Surger y

Archives of Pediatrics & Arblescent Medicine . Archives of Surgery

<u>UNITED STΔTES</u> Statement of POSTΔL SERVICE™	Ownership, N	fanagen	nent, and Circulation (Required by 39 U.S.C. 3685)
1. Publication Title	2. Publication	No.	3. Filing Date
Archives of Family Medicine		5 0 5	9-30-95
4. Issue Frequency	5. No. of Issues Published Annually	1	6. Annual Subscription Price
Monthly	12		\$95.00
 Complete Mailing Address of Known Office of Publication (Street, City, County 	, State, and ZIP+4) (Not F	rinter)	
 N. State Street, Chicago, Cook, IL 60610 Complete Mailing Address of Headquarters or General Business Office of Put 	olisher (Not Printer)	· · ·	
515 N. State Street, Chicago, Cook, IL 60610			
 Full Names and Complete Mailing Addresses of Publisher, Editor, and Managi Publisher (Name and Complete Mailing Address) 	ng Editor (Do Not Leave £	Blank)	
American Medical Association, 515 N. State St	reet, Chicago,	11 60610	
Editor (Name and Complete Mailing Address)			
Majorie A. Bowman, M.D., MPA, 515 N. State St	reet, Chicago,	IL 60610	
Managing Editor (Name and Complete Mailing Address)			
None	aleo immediately thereaft	er the names a	nd addresses of stockholders owning
10. Owner (if owned by a corporation, its name and address must be stated and or holding 1 percent or more of the total amount of stock. If not owned by a owned by a partnership or other unincorporated firm, its name and address by a nonprolit organization, its name and address must be stated.) (Do Not.	corporation, the names an as well as that of each ind	d addresses of ividual must be	the individual owners must be given. I given. If the publication is published
by a nonprofit organization, its name and address must be stated.) (Do Not Full Name	Leave Blank.)	Complete Mail	ling Address
American Medical Association	515 N. State	treet, U	nicago, IL, 60610
Known Bondholders, Mortgagees, and Other Security Holders Owning or Hi Securities. If none, check here.	olding 1 Percent or More of	Total Amount	of Bonds, Mortgages, or Other
Securities. If none, check here.		Complete Mail	ling Address
		•	
None			
12. For completion by nonprofit organizations authorized to mail at special rates status for federal income tax purposes: (Check one)	. The purpose, function, a nged During Preceding 12	nd nonprofit sta Months	atus of this organization and the exemp
T) Has Changer	During Preceding 12 Mon publisher must submit exp.	nths	nge with this statement)
	ins on Reverse)		
13. Publication Name	14. Issue Date for Circul		iw .
Archives of Family Medicine		/95	1
Extent and Nature of Circulation	Average No. Copies During Preceding	12 Months	Actual No. Copies of Single Issue Published Nearest to Filing Date
a. Total No. Copies (Net Press Run)	10/94 9/95 6326	.7	53569
b. Paid and/or Requested Circulation	7,77 0320		
(1) Sales Through Dealers and Carners, Street Vendors, and Counter Sales (Not Mailed)	3	2	54
(2) Paid or Requested Mail Subscriptions (Include Advertisers' Proof Copies/Exchange Copies)	6144	5	52072
c. Total Paid and/or Requested Circulation	\$144	-	
(Sum of 15b(1) and 15b(2))	6147	7	52126
d. Free Distribution by Mail (Samples, Complimentary, and Other Free)	o		0
s. Free Distribution Outside the Mail (Carriers or Other Means)	T		
в. гтоо отониотного очение изе мал (саглега от отлет меала)	0		0
. Total Free Distribution (Sum of 15d and 15e)	0		0
g. Total Distribution (Sum of 15c and 15l)		_	
	6147	7	52126
n. Copies Not Distributed (1) Office Use, Leftovers, Spoiled	178	35	1443
(2) Return from News Agents	1		<u> </u>
(2) retain from News Agents	0		0
. Total (Sum of 15g, 15h(1), and 15h(2))	6326	.2	53569
	0320		1

Signature and Title of Editor, Publisher, Business Manager, or Ow

Your Springer, Dublisher 9/28/95 tily that all information furnished on this form is true and complete. I understand that anyone who furnishes talse or misleading information on this form or omits material or information requested on the form may be subject to criminal sanctions (including fines and imprisonment) and/or civil sanctions using multiple damages and civil penalties).

100%

100%

Instructions to Publishers

- Complete and file one copy of this form with your postmaster on or before October 1, annually. Keep a copy of the completed form for your records.
- Include in Items 10 and 11, in cases where the stockholder or security holder is a trustee, the name of the person or corporation for whom the trustee is acting. Also include the names and addresses of individuals who are stockholders who own or hold 1 percent or more of the total amount of bonds, mortgages, or other securities of the publishing corporation. In item 11, if none, check box. Use blank sheets if more space is required.
- 3. Be sure to furnish all information called for in item 15, regarding circulation. Free circulation must be shown in items 15d, e, and f
- 4. If the publication had second-class authorization as a general or requester publication, this Statement of Ownership, Management, and Circulation must be published; it must be printed in any issue in October or the first printed issue after October, if the publication is not published during October.
- 5. In item 16, indicate date of the issue in which this Statement of Ownership will be printed
- 6. Item 17 must be signed

Failure to file or publish a statement of ownership may lead to suspension of second-class authorization.

PS Form 3526, October 1994 (Reverse)



How to Use Archives Journal Club

EDITOR

Rebecca P. McAlister, MD

Washington University School of Medicine St Louis, Mo

SECTION EDITORS

FAMILY MEDICINE

Louise S. Acheson, MD, MS

Obstetrics/Maternal-Fetal Medicine
Dorothea J. Mostello, MD

GYNECOLOGY/GYNECOLOGIC SURGERY

Lisa M. Bernhard, MD

REPRODUCTIVE ENDOCRINOLOGY/MENOPAUSE

Randall R. Odem, MD Daniel B. Williams, MD Ronald C. Strickler, MD Kelle H. Moley, MD Valerie S. Ratts, MD

UROGYNECOLOGY/UROLOGY

Linda Brubaker, MD

GYNECOLOGIC ONCOLOGY

Janet S. Rader, MD

BREAST DISEASE

Dorothy P. Andriole, MD Barbara Monsees, MD Poter E. Shile, MD

ADOLESCENT GYNECOLOGY/PEDIATRIC AND ADOLESCENT MEDICINE

Diane F. Merritt, MD Robert T. Brown, MD

INTERNAL MEDICINE

Daniel M. Goodenberger, MD

DERMATOLOGY

Luciann L. Hruza, MD

INFECTIOUS DISEASE/AIDS

Victoria Fraser, MD Mary Horgan, MD

PCVCHIATEV

Elizabeth F. Pribor, MD

PAIN/ANESTHESIA

Robert Parker, DO

AMERICAN MEDICAL WOMEN'S ASSOCIATION

Donnica Moore, MD

ALLIED HEALTH

Catherine Garner, RNC, DrPH, FAAN Nancy Morrow-Howell, PhD Shannon E. Perry, RN, PhD, FAAN Archives Journal Club draws on the American Medical Association's vast network of editors, reviewers, and specialist physicians to identify the most important articles in the world literature relevant to the treatment of women patients—not only from the weekly JAMA and the AMA's nine primary-source Archives specialty journals, but from more than 50 other journals from around the world. The Journal Club presents a "windows approach" to the medical literature by providing structured summaries of the selected articles, with a clinical conclusion by a specialist in that area that attempts to address the more practical implications of the article.

Visit the World Wide Web

By virtue of receiving each issue of *Archives Journal Club*, you participate in a "virtual journal club" with thousands of members. The complete text of *Archives Journal Club* is available on the World Wide Web as well as in print. To access the *Journal Club* on-line, simply use your PC and modem to reach the Internet. Commercial online services such as America Online, Compuserve, and Prodigy provide Internet browsers, or you may use your own browser software such as Netscape Navigator.

The address for the American Medical Association's Web site is http://www.ama-assn.org Click on the Archives Journal Club/Women's Health icon to scan the full text of the latest issue. You are also welcome to browse the site for other medical information from the AMA including the latest abstracts from the AMA scientific journals, Medical News Briefs from American Medical News, information about AMA membership, the Federation directory, and more.

Ordering Full Text of Articles

Most of the journals from which *Journal Club* articles are selected participate in one or more document delivery services. Full-text copies of the original articles are available through the following sources. Per-copy charges for these articles are established by the individual publishers, not by the AMA or the *Archives Journal Club*.

Genuine Article/Institute for Scientific Information

Phone: 215-386-0100, ext. 1140-1145 Fax: 215-386-4343 and 215-222-0840

Internet: TGA@ISINET.COM

Uncover Company Phone: 303-758-3030 Fax: 303-758-5946

Internet: database.carl.org

UMI InfoStore

Phone: 800-248-0360 Fax: 415-433-0100

Questions or Comments About Archives Journal Club

Questions, comments, and suggestions about the *Journal Club* can be addressed to the Publisher, *Archives* Specialty Journals, 515 N State St, Chicago, IL 60610, or may be left on the World Wide Web at the Internet address shown above.


(BRCA2), located at 13q12-13, may be responsible for some inherited breast cancers, and that p53 mutations and the ataxia telangiectasia gene may also cause breast cancer.

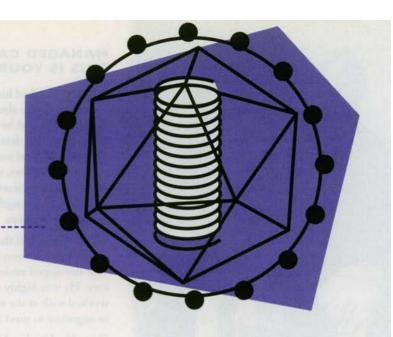
Conclusion: Important further questions are raised by this discovery, ie, what are the biologic functions of the gene product; are there other genes located on chromosome 17q that play a role in sporadic breast cancer; are there other genes elsewhere causing susceptibility to breast cancer? The importance of this discovery is made clear not only by the significant contribution it makes to understanding cancer biology but also by the high prevalence of breast cancer.

<u>Reprint Requests:</u> The Johns Hopkins Oncology Center, Baltimore, MD 21231 (B. Vogelstein).

SELECTED BIBLIOGRAPHY

Cropp CS et al. *Cancer Res.* 1994.54;2548-51. Hall JM et al. *Science.* 1990;250:1684-1689. Easton DF et al. *Am J Hum Genet.* 1993;52:678-701. Futreal PA et al. *Science.* 1994;266:12-22. Miki Y et al. *Science.* 1994;266:66-71.





"HCV Infection: Epidemiology, Diagnosis, And Treatment"

A 1995 International Symposium

May 11-12, 1995 Los Angeles, California

- -> Now Available From The Symposium:
 - A FREE 3-PART CATEGORY 1 ACCREDITED CME KIT:
 - ▼41 MINUTE VIDEOTAPE
 - **▼54 MINUTE AUDIOTAPE**
 - V32 PAGE MONOGRAPH

CME Material Sponsored by:

The University of Texas Southwestern Medical Center at Dallas Office of Continuing Medical Education

Interested Physicians Call 1-800-209-3346

AGA and AASLD members will automatically receive the kit.

The University of Texas Southwestern Medical Center at Dallas is accredited by the Accreditation Council for Continuing Medical Education to sponsor continuing medical education for physicians.

The University of Texas Southwestern Medical Center at Dallas designates this continuing medical education activity for 2 credit hours in Category 1 of the Physician's Recognition Award of the American Medical Association. A fee of \$10.00 will be assessed for those physicians applying for credit.

Supported by an unrestricted educational grant by Schering Corporation Oncology Biotech Division

SOUTHWESTERN

An equal opportunity institution



NCE-A-DA

(diltiazem HCI) 120-, 180-, 240-, 300-mg Capsules

Cardizem CD Start with one 180-mg capsule daily

HYPERTENSION OR ANGINA

Brief Summary of Prescribing Information as of January 1995

CARDIZEM® CD (diltiazem HCI) Capsules

CONTRAINDICATIONS
CARDIZEM is contraindicated in (1) patients with sick sinus syndrome except in the presence of a functioning ventricular pacemaker, (2) patients with second- or third-degree AV block except in the presence of a functioning ventricular pacemaker, (3) patients with hypotension (less than 90 mm Hg systolic),
(4) patients who have demonstrated hypersensitivity to the
drug, and (5) patients with acute myocardial infarction and
pulmonary congestion documented by x-ray on admission.

Cardiac Conduction. CARDIZEM prolongs AV node refractory periods without significantly prolonging sinus node recovery time, except in patients with sick sinus syndrome, recovery time, except in patients with sick sinus syndrome. This effect may rarely result in abnormally slow heart rates (particularly in patients with sick sinus syndrome) or second-or third-degree AV block (13 of 3290 patients or 0.40%). Concomitant use of ditiliazem with beta-blockers or digitalis may result in additive effects on cardiac conduction. A patient with Prinzmetal's angina developed periods of asystole (2 to 5 seconds) after a single dose of 60 mg of ditiliazem.

2. Congestive Heart Failure. Although ditiliazem has a negative inotropic effect in isolated animal tissue preparations, hemodynamic studies in humans with normal ventricular function have not shown a reduction in cardiac index nor consistent negative effects on contractility (do/th). An acute

function have not shown a reduction in cardiac index nor consistent negative effects on contractility (dp/dt). An acute study of oral diltiazem in patients with impaired ventricular function (ejection fraction 24% ± 6%) showed improvement in indices of ventricular function without significant decrease in contractile function (dp/dt). Worsening of congestive heart failure has been reported in patients with preexisting impairment of ventricular function. Experience with the use of CARDIZEM (diltiazem hydrochloride) in combination with hats-plockers in patients with impaired with the use of CARDIZEM (diffazem hydrocinode) in combination with beta-blockers in patients with impaired ventricular function is limited. Caution should be exercised when using this combination.

3. Hypotension. Decreases in blood pressure associated with CARDIZEM therapy may occasionally result in symptomatic

 Acute Hepatic Injury. Mild elevations of transaminases with and without concomitant elevation in alkaline phosphatase and bilirubin have been observed in clinical studies. Such elevations were usually transient and frequently resolved even with continued diltiazem treatment. In rare instances, significant elevations in enzymes such as alkaline phosphatase, LDH, SGOT, SGPT, and other phenomena consistent with acute hepatic injury have been noted. These reactions tended to occur early after therapy initiation (1 to 8 weeks) and have been reversible upon discontinuation of drug therapy. The relationship to CARDIZEM is uncertain in some cases, but probable in some. (See PRECAUTIONS.)

PRECAUTIONS

CARDIZEM (diltiazem hydrochloride) is extensively metabolized by the liver and excreted by the kindneys and in bile. As with any drug given over prolonged periods, laboratory parameters of renal and hepatic function should be monitored at regular intervals. The drug should be used with caution in extensive this imprised renal or heartify function. In subacute patients with impaired renal or hepatic function. In subacute and chronic dog and rat studies designed to produce toxicity, high doses of diltiazem were associated with hepatic damage. night doses of untazem were associated with nepatic damage. In special subacute hepatic studies, oral doses of 125 mg/kg and higher in rats were associated with histological changes in the liver which were reversible when the drug was discontinued. In dogs, doses of 20 mg/kg were also associated with hepatic changes; however, these changes were reversible with

nepatic changes, inverser, insee changes were reversible with continued dosing.

Dermatological events (see ADVERSE REACTIONS section) may be transient and may disappear despite continued use of CARDIZEM. However, skin eruptions progressing to erythema multiforme and/or exfoliative dermattitis have also been infrequently reported. Should a dermatologic reaction persist, the drug should be discontinued.

<u>Orug Interactions</u>

Due to the potential for additive effects, caution and careful titration are warranted in patients receiving CARDIZEM concomi-

tantly with other agents known to affect cardiac contractility and/or conduction. (See WARNINGS.) Pharmacologic studies indicate that there may be additive effects in prolonging AV conduction when using beta-blockers or digitalis concomitantly with CARDIZEM. (See WARNINGS.)
As with all drugs, care should be exercised when treating patients with multiple medications. CARDIZEM undergoes biotransformation by cytochrome P-450 mixed function oxidase. Coadministration of CARDIZEM with other agents which follow the same route of biotransformation may result in the comnetication. Coadministration of CARDIZEM with other agents which follow the same route of biotransformation may result in the competitive inhibition of metabolism. Especially in patients with renal and/or hepatic impairment, dosages of similarly metabolized drugs, particularly those of low therapeutic ratio, may require adjustment when starting or stopping concomitantly administered dilitazem to maintain optimum therapeutic blood levels.

Beta-blockers: Controlled and uncontrolled domestic studies suggest that concomitant use of CARDIZEM and beta-blockers is usually well folgrated but examined data are not extificient to

suggest that concomitant use of CARDIZEM and beta-blockers is usually well tolerated, but available data are not sufficient to predict the effects of concomitant treatment in patients with left ventricular dysfunction or cardiac conduction abnormalities. Administration of CARDIZEM (dilitazem hydrochloride) concomitantly with propranolol in five normal volunteers resulted in increased propranolol levels in all subjects and bioavailability of propranolol was increased approximately 50%. In vitro, propranolol appears to be displaced from its binding sites by dilitazem, If combination therapy is initiated or withdrawn in conjunction with propranolol, an adjustment in the propranolol dose may be warranted. (See WARNINGS.)

warranted. (See WARNIMGS.)

Cimetidine. A study in six healthy volunteers has shown a significant increase in peak diltlazem plasma levels (58%) and area-under-the-curve (53%) after a 1-week course of cimetidine at 1200 mg per day and a single dose of diltlazem 60 mg. Ranitidine produced smaller, nonsignificant increases. The effect may be mediated by cimetidine's known inhibition of hepatic cytochrome P-450, the enzyme system responsible for the first-pass metabolism of diltiazem. Patients currently receiving diltiazem therapy should be carefully monitored for a change in pharmacological effect when initiating and discontinuing therapy with cimetidine. An adjustment in the diltiazem dose may be warranted. dose may be warranted.

dose may be warranted.

Digitatis: Administration of CARDIZEM with digoxin in 24 healthy male subjects increased plasma digoxin concentrations approximately 20%. Another investigator found no increase in digoxin levels in 12 patients with coronary aftery disease. Since there have been conflicting results regarding the affect of diserior busiles in 12 patients with coronary aftery disease. disease. Since there have been conflicting results regarding the effect of digoxin levels, it is recommended that digoxin levels be monitored when initiating, adjusting, and discontinuing CARDIZEM therapy to avoid possible over- or underdigitalization. (See WARNINGS.)

Anesthetics. The depression of cardiac contractility, conductivity, and automaticity as well as the vascular dilation associated with such processing the cardinated by cardinated by the contractivity and automaticity as well as the vascular dilation associated with such processing the cardinated by cardin

ated with anesthetics may be potentiated by calcium channel blockers. When used concomitantly, anesthetics and calcium blockers should be titrated carefully.

Cyclosporine. A pharmacokinetic interaction between dilti-azem and cyclosporine has been observed during studies azem and cyclosporine has been observed during studies involving renal and cardiac transplant patients. In renal and cardiac transplant patients. In renal and cardiac transplant recipients, a reduction of cyclosporine dose ranging from 15% to 48% was necessary to maintain cyclosporine trough concentrations similar to those seen prior to the addition of dilitiazem. If these agents are to be administered concurrently, cyclosporine concentrations should be monitored, especially when dilitiazem therapy is initiated, adjusted, or discontinued.

The affect of cyclosporine on dilitiazem plasma concentrations.

adjusted, or discontinued. The effect of cyclosporine on diltiazem plasma concentrations has not been evaluated. Carbamazepine. Concomitant administration of diltiazem with carbamazepine has been reported to result in elevated serum levels of carbamazepine (40% to 72% increase), resulting in toxicity in some cases. Patients receiving these drugs concur-rently should be monitored for a potential drug interaction.

Carcinogenesis, Mutagenesis, Impairment of Fertility
A 24-month study in rats at oral dosage levels of the

A 24-month study in rats at oral dosage levels of up to 100 mg/kg/day and a 21-month study in mice at oral dosage levels of up to 30 mg/kg/day showed no evidence of carcinogenicity. There was also no mutagenic response in vitro or in vivo in mammalian cell assays or in vitro in bacteria. No evidence of impaired ferfility was observed in a study performed in male and female rats at oral dosages of up to 100 mg/kg/day.

Pregnancy
Category C. Reproduction studies have been conducted in mice, rats, and rabbits. Administration of doses ranging from five to ten times greater (on a mg/kg basis) than the daily recom-

mended therapeutic dose has resulted in embryo and fetal lethality. These doses, in some studies, have been reported to cause skeletal abnormalities. In the perinatal/postnatal studies, there was an increased incidence of stillbirths at doses of 20 times the human dose or greater.

There are no well-controlled studies in pregnant women; there-

fore, use CARDIZEM in pregnant women only if the potential benefit justifies the potential risk to the fetus.

Nursing Mothers

Dilitiazem is excreted in human milk. One report suggests that concentrations in breast milk may approximate serum levels. If use of CARDIZEM is deemed essential, an alternative method of infant feeding should be instituted.

Pediatric Use
Safety and effectiveness in pediatric patients have not been established.

ADVERSE REACTIONS

Serious adverse reactions have been rare in studies carried out to date, but it should be recognized that patients with impaired ventricular function and cardiac conduction abnormalities have usually been excluded from these studies.

usually been excluded from these studies. The following table presents the most common adverse reactions reported in placebo-controlled angina and hypertension trials in patients receiving CARDIZEM CD up to 360 mg with rates in placebo patients shown for comparison.

CARDIZEM CD Capsule Placebo-Controlled Angina and Hypertension Trials Combined

Adverse Reactions	Cardizem CD (n=607)	Placebo (n=301)
Headache Dizziness Bradycardia AV Block First Degree Edema ECG Abnormality Asthenia	5.4% 3.0% 3.3% 3.3% 2.6% 1.6% 1.8%	5.0% 3.0% 1.3% 0.0% 1.3% 2.3% 1.7%

Asthenia 1.8% 1.7%

In clinical trials of CARDIZEM CD capsules, CARDIZEM Sabiets, and CARDIZEM SR capsules involving over 3200 patients, the most common events (ie, greater than 1%) were edema (4.6%), headache (4.6%), dizziness (3.5%), asthenia (2.6%), first-degree AV block (2.4%), bradycardia (1.7%), flushing (1.4%), nausea (1.4%), and rash (1.2%), addition, the following events were reported infrequently (less than 1%) in angina or hypertension trials:
Cardiovascular: Angina, arrhythmia, AV block (second- or third-degree), bundle branch block, congestive heart failure, ECG abnormalities, hypotension, palpitations, syncope, tachycardia, ventricular extrasystoles.

Nervous System: Abnormal dreams, amnesia, depression, gait abnormality, hallucinations, insomnia, nervousness, paresthesia, personality change, somnolence, tinnitus, tremor Gastrointestinal: Anorexia, constipation, diarrhea, dry mouth, dysguesia, dyspepsia, mild elevations of SGOT, SGPT, LDH, and alkaline phosphatase (see hepatic warnings), thirst,

and alkaline phosphatase (see hepatic warnings), thirst, vomiting, weight increase

Dermatological: Petechiae, photosensitivity, pruritus, urticaria

Other: Amblyopia, CPK increase, dyspnea, epistaxis, eye irritation, hyperglycemia, hyperuricemia, impotence, muscle cramps congestion, nocturia, osteoarticular pain, polyuria, sexual difficulties

sexual difficulties
The following postmarketing events have been reported infrequently in patients receiving CARDIZEM: alopecia, erythema multiforme, exfoliative dermatitis, extrapyramidal symptoms, gingival hyperplasia, hemolytic anemia, increased bleeding time, leukopenia, purpura, retinopathy, and thrombocytopenia. In addition, events such as myocardial infarction have been observed which are not readily distinguishable from the natural history of the disease in these patients. A number of well-documented cases of generalized rash, characterized as leukocytoclastic vasculitis, have been reported. However, a definitive cause and effect relationship between these events and CARDIZEM therapy is yet to be established.

Prescribing Information as of January 1995

Marion Merrell Dow Inc Kansas City, MO 64114


References: 1. Food and Drug Administration. Approved Drug Products With Therapeutic Equivalence Evaluations (Orange Book), US Dept of Health and Human Services. 14th ed. Washington, DC; 1994. 2. Cardizem CD prescribing information 3. Data on file, Marion Merrell Dow Inc.



HYPERTENSION OR ANGINA

(diltiazem HCI) 120-, 180-, 240-, 300-mg Capsules

LHOUR BONTROL



A unique hemodynamic and safety profile for hypertension or angina^{2,3}

- A side-effect discontinuation rate comparable to placebo in both hypertension and angina trials³
- Most commonly reported side effects are headache (5.4%), bradycardia (3.3%), first-degree AV block (3.3%), dizziness (3.0%), edema (2.6%), ECG abnormality (1.6%), and asthenia (1.8%)2

Please see brief summary of prescribing information on adjacent page.