



April 2008 Volume 8, Issue 2 www.molinterv.org

#### DEPARTMENTS

#### **60 Speaking of Pharmacology**

John S. Lazo

#### **64 Reflections**

Obesity, Body Image and Diet Drugs Stanley Scheindlin

#### **70 Significant Deciles**

ASPET celebrates its centennial anniversary

#### **72 Nascent Transcripts**

Emerging concepts from the literature

#### **108 Beyond the Bench**

Eat This John Nelson

# 110 Net Results

Sites of Interest on the World Wide Web

#### **111 Professional Opportunities**

Position openings

#### 112 On Deck

Upcoming meetings

#### **116 Outliers**

mi cartoon



EDITOR Harry B. Smith ASSOCIATE EDITOR

John W. Nelson

DESIGN & LAYOUT Vizuäl, Inc.

EDITORIAL ADVISORY BOARD John S. Lazo, Chair, U Pittsburgh Darrell R. Abernethy, NIH/NIA Susan Amara, U Pittsburgh Leslie Z. Benet, UCSF Joan Heller Brown, UCSD Bryan Cox, Abbott Raymond Dingledine, Emory U Sue Duckles, UC Irvine Alfred G. Gilman, U Texas SW Randy Hall, Emory U Ken Harden, U North Carolina John Hickman, Servier Dayle Houston\*, U North Carolina Hicknan, Servier Dayle Houston\*, U North Carolina Robert S. Kass, Columbia U Serrine S. Lau, U Arizona Rochelle Long, NIGMS/NIH Benedict Lucchesi, U Michigan Kenneth P. Minneman, Emory U Perry Molimoff, U Pennsylvania Richard R. Neubig, U Michigan Stefan Offermanns, U Heidelberg Carlo Patrono, U Rome David Roman\*\*, U Michigan Alan Sartorelli, Yale U Boris Tabakoff, U Colorado Palmer Taylor, UCSD Robert Tomko\*, U Pittsburgh Ted Torphy, Johnson&Johnson Roger Tsien, UCSD Michael R. Vasko, U Indiana Mary Yore, U Kentucky

\*Student representative; \*\*Postdoctoral representative

#### BOARD OF PUBLICATIONS TRUSTEES

James E. Barrett, Chair P. Jeffrey Conn Ross Feldman Lorraine Gudas Eric F. Johnson John S. Lazo Edward T. Morgan Richard R. Neubig Rick G. Schnellmann Darryle D. Schoepp Mary Vore

#### EXECUTIVE OFFICER Christine K. Carrico

JOURNALS DIRECTOR Richard Dodenhoff

Molecular Interventions (ISSN 1534-0384) is published by the American Society for Pharmacology and Experimental Therapeutics, 9650 Rockville Pike, Bethesda, MD 20814-3995. Published bimonthly in February, April, June, August, October, and December. Annual subscription rates: U.S. \$240 for institutions: and \$78 for individuals. Outside the U.S. \$261 for institutions and \$99 for individuals. The subscription price to ASPET members (\$30) is included in membership dues. Single issue: \$44. Subscriptions include access to the online version of *MI* at molinterv.org (ISSN 1543-2548). Indexed or abstracted by Biochemistry & Biophysics Citation Index, EMBASE/Excerpta Medica, Index to Scientific Reviews, ISI Alerting Services, ISI Web of Science, PubMed/ Medline, and Science Citation Index.Expanded.

Biophysics citation fluer, etc. probably Exception relation fluer, and a second relation fluer relation r

Statements and opinions contained in the articles of *Molecular* Interventions are solely those of the individual authors and contributors and not of the American Society for Pharmacology and Experimental Therapeutics. The appearance of advertisements in *Molecular* Interventions is not a warranty, endorsement, or approval of the products or their safety. The American Society for Pharmacology and Experimental Therapeutics disclaims responsibility for any injury to persons or property resulting from any ideas or products referred to in the articles or advertisements.

the articles or advertisements. Molecular Interventions is copyrighted by the American Society for Pharmacology and Experimental Therapeutics. Photocopying of articles beyond that permitted by Sections 107 or 108 of the U.S. Copyright Law is allowed, provided that the \$20.00 per-copy fee is paid through the Copyright Clearance Center, 222 Rosewood Drive, Danvers, MA 01923. Classroom photocopying is permitted at no fee, provided that students are not charged more than the cost of duplication. This consent does not extend to other kinds of copying. Reproduction of any portion of an article for subsequent republication requires permission of the copyright owner. Write to ASPET Copyright Dept., 9650 Rockville Pike, Bethesda, MD 20814-3995.

**Postmaster:** Send address changes to *Molecular Interventions*, ASPET, 9650 Rockville Pike, Bethesda, MD 20814-3995.

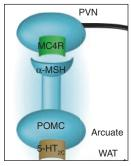


# molecular interventions

pharmacological perspectives from biology, chemistry and genomics

### VIEWPOINTS

#### 73 The Role of 5-HT<sub>2C</sub>R in Glucose Homeostasis



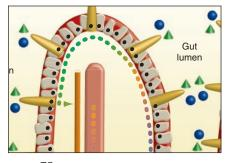
New findings indicate that the serotonin subtype 2C receptor (5-HT<sub>2C</sub>R) activation results in improved peripheral glucose control in mice. Furthermore, this effect seems to depend on the involvement of the melanocortin system. This appears to be the first demonstration of a link between 5-HT<sub>2C</sub>R activation and glucose regulation, independent of food intake and body weight reductions. These findings may have immediate implications in humans, as there are selective  $5-HT_{2C}R$  agonists currently in advanced clinical trials. There is historical utility to these observations as well, putting into perspective past findings from studies utilizing fenfluramine that hinted at links between the serotonin system and glucose control. Recent discoveries linking hypothalamic nutrient-sensing systems and glucose homeostasis are considered, and these underscore the role of the serotonin system in the complicated phenomenon of peripheral glucose regulation.

page 73 Sugar-coated regulation with 5-HT<sub>20</sub>?

Keith J. Miller and Anthony V. Azzara

#### 78 Taste-sensing Proteins in the Gut Regulate Glucose Transport

Taste receptors, the taste G-protein gustducin, and downstream signaling elements known to underlie the detection and transduction of bitter, sweet, and *umami* (monosodium glutamate–containing) compounds in taste buds of the tongue are present also in specific endocrine cells of the gut: the enteroendocrine K and L cells. Glucose in the gut activates sweet taste receptors and gustducin present in the intestine's enteroendocrine L cells, leading to secretion of glucagon-like peptide-1 (GLP-1) from these cells. GLP-1 and glucose-dependent insulinotropic peptide (GIP) are incretin hormones, which augment insulin release from the beta cells of the pancreas. GLP-1, GIP, and other gut hormones released from the K and L cells affect insulin secretion, glucose homeostasis, nutrient absorption and other gut functions. Glucose transport



page 78 A "gut sense" of glucose transport

into enterocytes via Na+,glucose cotransporter 1 (SGLT1) and GLUT2 appears to be regulated by the gustducin- and sweet receptor-expressing enteroendocrine cells. In response to sugar ingestion, knockout mice lacking gustducin show deficits in the release of GLP-1 and insulin, in glucose homeostasis, and in upregulation of SGLT1. Apparently, the gut "tastes" sugars and sweeteners in much the same way as does the tongue and by using many of the same signaling elements. Taste receptors and other taste signaling elements in gut may be contributors to obesity, diabetes, metabolic syndrome and other diet-related disorders. Gut-expressed taste elements are attractive targets for therapeutic intervention.

Josephine M. Egan and Robert F. Margolskee



## REVIEWS

#### 82 The Weight of the World: Drug Researchers Face a Global Epidemic

As obesity claims an increasing number of lives every year, our collective awareness of obesity as a global epidemic has heightened. There are complex origins for this relentless epidemic: easy access to large quantities of inexpensive foods that are calorie-rich; eating habits that have changed to match fast-paced and automated lifestyles; and increasingly sedentary work and recreation. These factors compound inherited tenden-



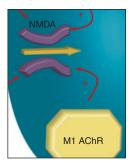
page 82

cies to store excess calories as a defense mechanism for times of famine—the so-called Global obesity thrifty-gene theory. It is estimated that more than thirty percent of adults, and about

fifteen percent of juveniles, are obese. These statistics are accompanied by dramatic increases of diseases such as type 2 diabetes, cardiovascular and respiratory diseases, depression, and some forms of cancer. More than 300,000 obesity-related deaths occur in the US yearly; in fact, the incidence of type 2 diabetes in children has increased by more than tenfold. The urgency of the obesity epidemic has fueled biomedical research into the mechanisms that underlie energy homeostasis and the perturbations of metabolic balances that result in disease. Many of these mechanisms—both peripheral and within the central nervous system—suggest promising avenues for pharmacological intervention into obesity, overweight, and the comorbidities of modern, globalized living. (I. Laher)

Stephen R. Bloom, Francis P. Kuhajda, Ismail Laher, Xavier Pi-Sunyer, Gabriele V. Ronnett, Tricia M.M. Tan, and David S. Weigle

#### 99 Novel Molecular Targets in Schizophrenia, New Routes to Rationality



page 99 Beyond dopamine

Schizophrenia is a disabling psychiatric disorder characterized by positive, negative, and cognitive symptoms. The first pharmacological treatments for schizophrenia were discovered by serendipitous, albeit carefully documented, clinical observations. The discovery of chlorpromazine and other dopamine D<sub>a</sub> receptor antagonists as antipsychotic agents set the early course of drug discovery in the context of schizophrenia and other psychiatric disorders, and various monoamine receptors became the prime focus of neuropharmacological studies. Success in treating the positive symptoms nevertheless remained limited by the general lack of efficacy in addressing negative symptoms and cognitive impairment. In recent years, several new experimental approaches have emerged for the identification and treatment of different symptom clusters that do not rely on blockade of monoamine receptors. Muscarinic, nicotinic, and glutamatergic signaling mechanisms have become essential to neuropharmacological and behavioral models of discrete aspects of schizophrenia. And as a consequence of these insights, novel drug entities have become available to study and potentially treat the disabling cognitive and negative symptoms of psychiatric disease. Current attempts to

target a new range of receptors entail unprecedented fine-tuning in the pharmacological manipulation of specific receptor subtypes.

P. Jeffrey Conn, Carol Tamminga, Darryle D. Schoepp, and Craig Lindsley



This month marks the Centennial Celebration of ASPET, at EB 2008, in San Diego. The cover of this issue highlights obesity, a topic of the ASPET meeting at EB and a theme that recurs throughout the pages of this month's MI. ♥